

Maryland Health Services Cost Review Commission

Market Shift Adjustments Update

Payment Models Work Group Meeting 10/05/2015

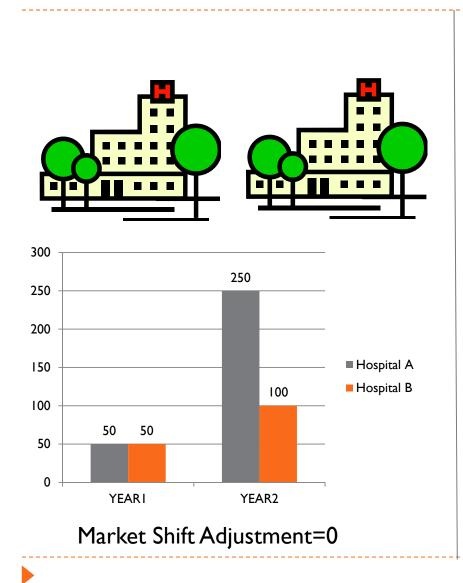
Market Shift Adjustments

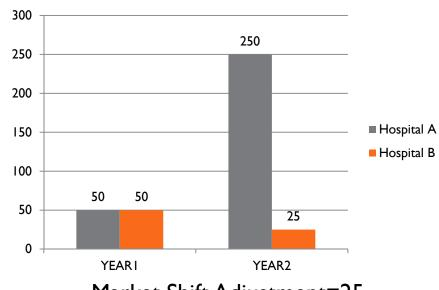
- Market shift adjustment should not undermine the incentives to reduce avoidable utilization
- Market shift adjustment should provide necessary resources for services shifted to another hospital
- Calculations are based on
 - ▶ 66 inpatient and outpatient service lines
 - Zip codes and county level
 - Excludes Potentially Avoidable Utilization (Readmissions and PQIs*)
 - ▶ Hospital service line average charge per ECMAD**
 - ▶ 50% variable cost factor applied

Market Share

VS.

Market Shift





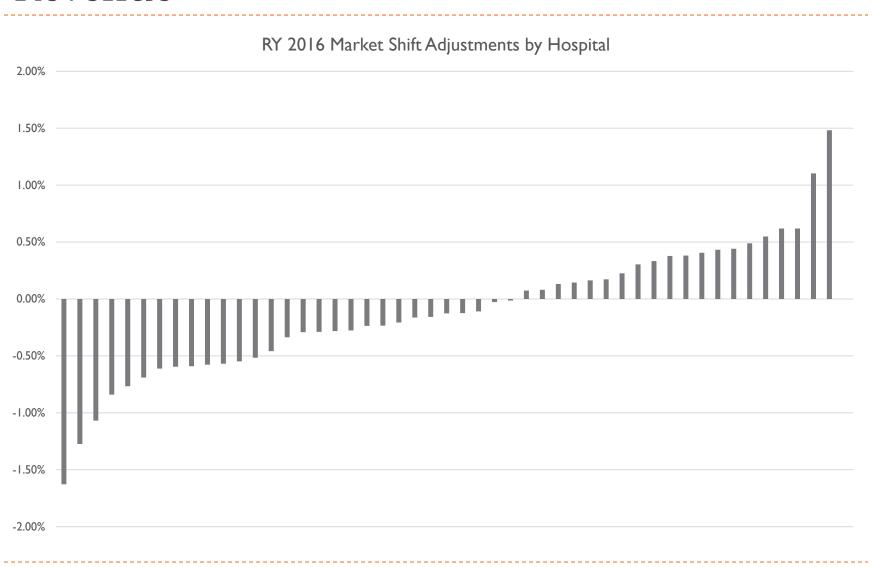
Market Shift Adjustment=25

RY 2016 Statewide Impact*

Statewide Impact	FY 16 Market Shift Adjustment Results
A	В
Grand Net Total	-\$756,341
Positive Adjustment Total	\$27,741,411
Negative Adjustment Total	-\$28,497,752
Absolute Adjustment Total	\$56,239,163

^{*}excludes oncology/radiation therapy/infusion service line and other manual adjustments

RY 2016 Hospital Level Impact as % of Revenue



Technical Report and Reference Materials

http://www.hscrc.state.md.us/gbr-adjustments.cfm

Infusion/Chemotherapy/Radiation Therapy

- Consolidated billing creates a challenge to measure unit of service
- HSCRC staff aggregated records for the same patients at a single hospital into a single measurement unit
- Assignment of highest EAPG* and weights are under review