

Care Transformation Steering Committee October 11, 2019

Agenda

Administrative Updates

- i. Update on CTI User Guide
- ii. CTI development timing
- iii. Data sharing and tools

2. Discussion of CTI Thematic Groupings

- i. Identification by Interventions vs. Populations
- ii. Methodology for creating Thematic Groupings

3. Discussion of CTI Thematic Area #1

- i. Proposal for initial population definitions
- ii. Population not covered by the initial definition

4. Discussion of CTI Thematic Area #2

- i. Discuss of clinical similarity in population and interventions
- ii. Next steps
- 5. Next CT Steering Committee Agenda

Administrative Updates

User Guide and FAQ

- HSCRC staff has shared User Guide and FAQ documents to stakeholders.
- Available on the HSCRC website here: https://hscrc.maryland.gov/Pages/Care-Transformation-Steering-Committee.aspx
- Please provide additional questions and suggested topics by email to <u>HSCRC.care-transformation@Maryland.gov</u>.

Schedule for Rolling CTI Development

				<u> </u>				
CT-SC Meeting	CTI Area #I	CTI Area #2	CTI Area #3	CTI Area #4	CTI Area #5	CTI Area #6	CTI Area #7	CTI Area #8
Sept. 6 th , 2019	I. Prioritize							
Oct. 11th, 2019	2. Develop	I. Prioritize						
Nov. 8 th , 2019	3. Finalize	2. Develop	I. Prioritize					
Dec. 6 th , 2019		3. Finalize	2. Develop	I. Prioritize				nonth to CTI that
Jan. 10, 2020			3. Finalize	2. Develop	I. Prioritize		will be	gin in July
Feb. 7, 2020				3. Finalize	2. Develop	I. Prioritize		
Mar. 6, 2020					3. Finalize	2. Develop	I. Prioritize	
Apr. 3, 2020						3. Finalize	2. Develop	I. Prioritize
May 1, 2020							3. Finalize	2. Develop
June 5, 2020								3. Finalize
July 10, 2020		PERFO	RMANC	E PERIO	D START	S FOR C	TIs I-8	

Data Sharing and Tools

- HSCRC & CRISP will provide an automated view of each Hospital's performance in each CTI.
 - ▶ All hospitals will be able to aggregate non-PHI data on other hospitals in order to predict their MPA-RC Offset
 - ▶ The data will be updated each month with the most recent Medicare claims data
- ▶ The tool will provide hospitals with a view of:
 - Documentation for the hospitals to review their CTI population definitions
 - ▶ The target price and hospital aggregate performance versus the target price
 - The number of episodes initiated by CTI and by Hospital
 - ▶ The hospital costs of the episodes in the performance & baseline periods
 - Demographic breakdown of episodes in the performance & baseline periods
- The tool is expected to go live by January 1st 2020. HSCRC staff will provide additional details as the CRISP tool is finalized.



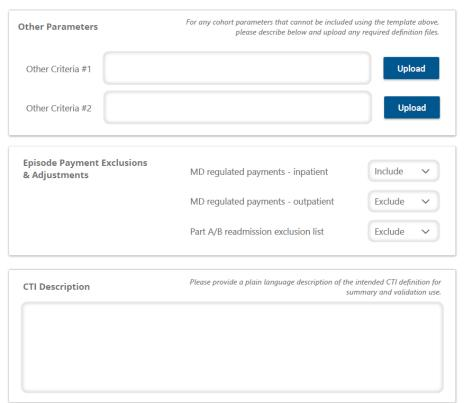
Care Transformation Profiler


Logou

CTI Management CTI Creation	on Save	e CTI & Exit Editor	Finalize & Submit CTI	Cance	el & Discard Changes	Delete CTI
CTI Creation						Alt UI Link
CTI Description						
CTI Name:	New CTI			Transfer policy	Receiving facility	~
Episode global period length	90 days V Index event	t lookback 3 days	~	Index event payments	Exclude 🗸	
Cohort Identification Parameters	S					
Claims	Event Type	Required Count	Within time period	of index event?	Attribution Logic	
Claim Event #1	Trigger V IP Discharge V	1 🗘	0 🔷 days	∨ of ∨	Temporal	~
Add Claim Event Definit	ion					
Claim Submission #1	Exclude V Inpatient V	1 🗘	30 🔷 days	∨ before ∨	N/A	~
+ Add Claim Submission I	Definition					
Clinical Coding		Required Count	Within time period	of index event?	Attribution Logic	
ICD-10-CM (PX) #1	Include V Upload	1 🗘	0 🔷 days	∨ of ∨	N/A	~
Add ICD-10-CM (PX) De	efinition					
ICD-10 (DX) #1	Include V Upload	1 🗘	0 🔷 days	∨ of ∨	N/A	~
+ Add ICD-10 (DX) Definit	tion					
CPT / HCPCS #1	None V Upload	1 🗘	30 🔷 days	∨ before ∨	N/A	~
Add CPT / HCPCS Defin	ition					
DRG #1	None V Upload	1 🗘	30 🔷 days	∨ before ∨	N/A	~
Add DRG Definition						
Chronic condition flag #1	None V Upload	1 💲	30 🔷 days	∨ before ∨	N/A	~
Add Chronic Condition	Flag Definition					
Provider		Demographics				
Provider Type	None V Upload	Beneficiary type	e None 🗸	Upload		
Provider Specialty	None V Upload	Age	None ∨	Upload		
		Race	None ∨	Upload		



CTI Creation page, cont.









Care Transformation Profiler



CTI Management

Cohort Creation

CTI Summary

CTI Detail

Export Analysis

Select CTI:

Meals on Wheels





CTI Summary: Meals on Wheels

All amounts standardized to performance period dollars

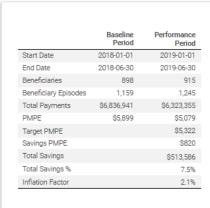
Participant:

Peninsula Regional Medical Center >

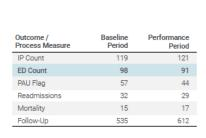
Performance Period:

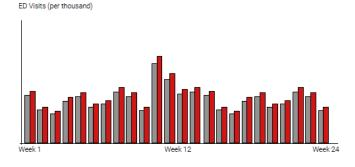
2019-01-01 - 2019-06-30 🗸

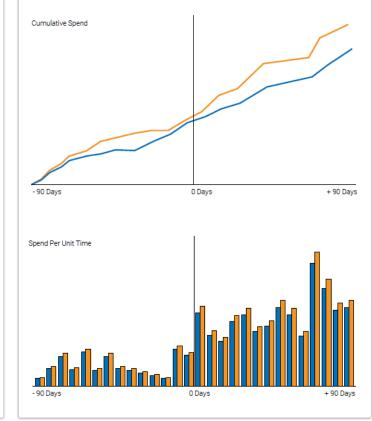
View population in MADE (requires PHI access for this facility)

















CTI Detail

Export Analysis

Select CTI:

Meals on Wheels





CTI Detail: Meals on Wheels

All amounts standardized to performance period dollars

Participant: Peninsula Regional Medical Center ∨

Performance Period:

2019-01-01 - 2019-06-30 🗸

View population in MADE (requires PHI access for this facility)

 \vee

Baseline Period (2018-01-01 to 2018-06-30)

Claim Type	Episodes	% of Total Episodes	Claim Payment Amount	% of Total Claim Payment Amount	Per Episode
Inpatient	566	7.4%	\$1,775,268	45.1%	\$2,220
Physician	1,179	76.3%	\$2,009,429	25.0%	\$1,178
Outpatient	211	18.8%	\$1,769,249	11.2%	\$304
SNF	449	2.6%	\$476,883	10.6%	\$287
HHA	839	3.6%	\$415,638	4.8%	\$130
Hospice	132	1.4%	\$149,050	2.0%	\$53
DME	300	17.1%	\$93,902	1.3%	\$36
Grand Total	1,159	100.0%	\$6,836,941	100.0%	\$5,899

Age	Male	Female	Total
< 65	32 (3.6%)	29 (3.2%)	29 (3.2%)
65 - 70	98 (10.9%)	105 (11.5%)	105 (11.5%)
70 - 75	218 (24.3%)	202 (22.1%)	202 (22.1%)
75 - 80	171 (19.0%)	179 (19.6%)	179 (19.6%)
80 - 85	12 (1.3%)	17 (1.9%)	17 (1.9%)
85 - 90	13 (1.4%)	15 (1.6%)	15 (1.6%)
> 90	12 (1.3%)	11 (1.2%)	11 (1.2%)
Null	342 (38.1%)	357 (39.0%)	357 (39.0%)
Total	465	450	915

Race Code Description	Beneficiaries
Null	29 (3.2%)
Asian	105 (11.5%)
Black	202 (22.1%)
Hispanic	179 (19.6%)
Native American	17 (1.9%)
Other	15 (1.6%)
Unknown	11 (1.2%)
White	357 (39.0%)
Total	915

County	Episodes	% of Total Episodes	Claim Payment Amount	% of Total Claim Payment Amount	Per Episode
Montgomery	566	7.4%	\$1,775,268	45.1%	\$3,220
Frederick	1,179	76.3%	\$2,009,429	25.0%	\$4,820
Howard	211	18.8%	\$1,769,249	11.2%	\$6,132
Carroll	449	2.6%	\$476,883	10.6%	\$4,920
Garrett	839	3.6%	\$415,638	4.8%	\$5,720
Kent	132	1.4%	\$149,050	2.0%	\$5,990
Other	300	17.1%	\$93,902	1.3%	\$5,620
Grand Total	1,159	100.0%	\$6,836,941	100.0%	\$5,899

Performance Period (2019-01-01 to 2019-06-30)

Claim Type	Episodes	% of Total Episodes	Claim Payment Amount	% of Total Claim Payment Amount	Per Episode
Inpatient	566	7.4%	\$1,775,268	45.1%	\$2,220
Physician	1,179	76.3%	\$2,001,429	25.0%	\$978
Outpatient	211	18.8%	\$1,269,249	11.2%	\$304
SNF	449	2.6%	\$376,883	10.6%	\$287
HHA	839	3.6%	\$315,638	4.8%	\$130
Hospice	132	1.4%	\$149,050	2.0%	\$53
DME	300	17.1%	\$93,902	1.3%	\$36
Grand Total	1,245	100.0%	\$6,323,355	100.0%	\$5,079

Age	Male	Female	Total
< 65	32 (3.6%)	29 (3.2%)	29 (3.2%)
65 - 70	98 (10.9%)	105 (11.5%)	105 (11.5%)
70 - 75	218 (24.3%)	202 (22.1%)	202 (22.1%)
75 - 80	171 (19.0%)	179 (19.6%)	179 (19.6%)
80 - 85	12 (1.3%)	17 (1.9%)	17 (1.9%)
85-90	13 (1.4%)	15 (1.6%)	15 (1.6%)
> 90	12 (1.3%)	11 (1.2%)	11 (1.2%)
Null	342 (38.1%)	357 (39.0%)	357 (39.0%)
Total	458	440	898

Race Code Description	Beneficiaries
Null	32 (3.6%)
Asian	98 (10.9%)
Black	218 (24.3%)
Hispanic	171 (19.0%)
Native American	12 (1.3%)
Other	13 (1.4%)
Unknown	12 (1.3%)
White	342 (38.1%)
Total	909

County	Episodes	% of Total Episodes	Claim Payment Amount	% of Total Claim Payment Amount	Per Episode
Montgomery	566	7.4%	\$1,775,268	45.1%	\$3,220
Frederick	1,179	76.3%	\$2,009,429	25.0%	\$4,820
Howard	211	18.8%	\$1,769,249	11.2%	\$5,832
Carroll	449	2.6%	\$476,883	10.6%	\$4,920
Garrett	839	3.6%	\$415,638	4.8%	\$5,320
Kent	132	1.4%	\$149,050	2.0%	\$5,290
Other	300	17.1%	\$93,902	1.3%	\$5,120
Grand Total	1,245	100.0%	\$6,323,355	100.0%	\$5,079



Discussion of CTI Thematic Groupings

Discuss CTI Proposals

 CT Steering Committee will discuss the grouping of CTIs into thematic area(s) based on the number of submissions

2. CT Steering Committee will assess the clinical differences between the submitted interventions and populations

Groupings of CTIs in a Thematic Area

	Are the proposed interventions clinically similar?			
Are the		Yes	No	
proposed populations clinically	Yes	I CTI	I CTIs	
similar?	No	2 CTIs*	2 CTIs	

Clarification: Identify Interventions vs. Populations

- ▶ The CTI process identifies populations that hospitals are accountable for. It is not intended to isolate the effect of two interventions that affect the same population.
 - It will be up to the hospitals to assess which interventions are most impactful
 - More sophisticated evaluation methods can be done retrospectively
- A hospital is welcome to submit multiple CTI Forms for interventions that cover the same population or submit a single form for the defined population
 - In the former case, the CTIs will be combined into a single CTI
 - In the latter case, the hospital should list all the interventions separately on the CTI Form

Submitter	Eligible Population	Intervention Description
Hospital A	Diagnosis of CHF, COPD, Diabetes, or Sepsis AND 3 or more IP or ED visits in prior 365 days	The transitional care coordinators follow patients for at least 30 days after discharge by making outreach calls, performing medication management and ensuring coordination of home visits.
Hospital A	Diagnosis of CHF, COPD, Diabetes, or Sepsis AND 3 or more IP or ED visits in prior 365 days	Community health workers act as liaison between communities and health care agencies by developing and implementing a care plan, connecting patients to culturally appropriate care, and addressing unmet social needs.

Upcoming CTI Thematic Areas

- HSCRC Staff reviewed the CTI submissions and grouped them into CTI 'Thematic Areas' to make the development process more efficient.
 - ▶ CTI Thematic Areas will be rank ordered based on the number of hospitals submitting proposals in that area
 - ▶ The rank order of CTI Thematic Areas could change based on the submissions that come in prior to the November meeting
- ▶ Feedback on the grouping of the CTI Thematic Areas is welcome.
 - Hospitals that have programs in upcoming Thematic Areas, but have not yet submitted a proposal are encouraged to do so
 - In the future, submissions will be publicly available prior to the meeting
- ▶ Based on the staff's methodology, CTI were grouped into 12 Thematic Areas for the purposes of development.
 - ▶ HSCRC Staff are considering ways to consolidate / expedite the number of CTI Thematic Areas that we can complete by July
 - Additional submissions are welcome at any time, but earlier increases the likelihood that they are included in CTIs for PYI

Methodology for Group CTI by Thematic Area

- The methodology for grouping CTI proposals was unscientific. HSCRC staff used the following algorithm:
 - Group CTI by setting where the trigger occurs...
 - Hospital
 - Primary Care
 - ▶ Community
 - Etc.
 - 2. Identify similarities in how beneficiaries were restricted...
 - DRG / Diagnosis
 - ▶ NPI touch
 - Etc.
 - 3. Identify 'clusters' of similar restrictions that frequently occur together...
 - DRG / Prior hospitalization
 - Age / Touch with a palliative care consult
 - 4. Separate thematic groupings into clusters based on clinical interventions and difficulty of programming

Initial CTI Proposals – Thematic Areas

CTI
Thematic Area

Overview of Proposed Interventions

Home Visits by Community Care Teams (8 Submissions) Community care teams visit patients in their homes to perform the following interventions:

- They conduct standardized assessments including a social, behavioral, and home safety evaluation
- They help to address advanced care planning, behavioral health, caregiver burden, grief counseling, etc.
- They help to address unmet clinical and social needs by linking residents to community services
- · They provide scheduled preventative care and chronic disease management

Community-care teams were either deployed from the hospital directly following a hospitalization, or through a partnership with a local EMS provider, but the interventions appear similar.

Primary Care Transformation (7 Submissions)

Multi-disciplinary teams provide comprehensive care coordination including:

- Execution of individualized plan of care and regular reassessments
- Development of care improvement initiatives for patient experience and clinical outcomes
- Tele-monitoring technology and medication monitoring to increase self-management

Primary care interventions took two forms: I) community-based care teams embedded at primary care practices; and 2) home visits by multidisciplinary teams. Both sets of clinical interventions aim to provide comprehensive clinical and psychosocial support to improve health outcomes and reduce utilization.

High Risk Clinics (6 submissions)

Special clinics deliver the following care to high risk patients:

- Teams complete comprehensive assessments, develop plans of care, make office visits and house calls, and conduct weekly interdisciplinary care planning rounds
- Connect the patient to other services/resources including community based organizations to address social needs, providing disease self-management education, and connecting patients to primary care providers and specialists
- Multidisciplinary clinic teams include MDs, NPs, Nurse case managers, social workers, CHWs, Pharmacists, Pastoral Care, Health Behavioral Specialists, and psychiatrists

CTI Thematic Area #1: Transitions of Care

Care Transitions – Proposed Interventions

- Discharge planning in physician's office prior to surgery
- Hospital screening and assessment
- Home assessment or step-down level of care planning
- Post-hospitalization home visits
- Initiation of home-based medication reconciliation for patients with five or more medications
- Addition of mobility technician staff in hospital to decrease deconditioning during hospitalization
- Improved discharge coordination with hospitalist support
- ▶ Telehealth transition services
- Post-hospitalization disease management education
- ▶ Post-hospitalization referral to community care management and resources

Initial Population Definitions for Care Transitions

- ▶ The Care Transitions CTI will be triggered by an Inpatient Admission at the hospital
 - ▶ HSCRC staff expect the Care Transitions CTI to encompass 14 of the initial CTI proposals
 - ▶ ED initiated episodes will be handled separately
- Hospitals will then be allowed to submit a population definition that includes any combination of the following criteria:

	Geographic Service Area	Number of Chronic Conditions	Prior Hospitalization / ED utilization	Diagnosis / DRG	Episode Length
Criteria Options	Hospitals may provide a list of 5-digit zip-codes	 Indicate a number of chronic conditions, AND/OR Hospital may provide a list of chronic conditions 	 Prior hospitalization OR ED utilization threshold, AND/OR Time window for how recent that utilization was 	 Hospitals may submit a list of ICD -10 primary diagnosis codes OR Hospitals may submit a list of APR-DRG / SOIs 	Hospitals may submit an episode length: 30, 60, 90, 120, 150, 180, or 365 days
Default if Criteria is not Specified	Use no geographic restriction	Any condition and no threshold of chronic conditions	No requirement on prior utilization	Use all diagnosis and DRG codes	90 day episode window

Submitter	Eligible Population	Intervention Trigger	Duration
MedStar System Hospitals	All surgeries on joints.	IP Discharge	TBD
Holy Cross	Patients admitted to the hospital with a medical DRG and an SOI of 2 or 3 EXCLUDING those previously admitted to the hospital within the prior 30 days	IP Discharge	60 Days
Holy Cross Germantown	Patients admitted to the hospital with a medical DRG and an SOI of 2 or 3 EXCLUDING those previously admitted to the hospital within the prior 30 days	IP Discharge	60 Days
Howard County General	Residents of zip codes: 20723, 20794, 21042, 21043, 21044, 21045, 21046 and 21075	IP Discharge or ED Encounter	90 Days
Capital Region Health	Patients with a primary diagnosis of CHF, COPD, or Diabetes AND more than one inpatient admission within the past 30 days	IP Admission	30 Days
Charles Regional MC	Patients with a primary diagnosis of CHF, COPD, Diabetes, ESRD or sickle cell disease AND more than one inpatient visit in the past 30 days or more than 3 inpatient stays within the past 6 months	IP Admission	30 Days
Shore Regional Health	Patients with a primary diagnosis of CHF, COPD, or Diabetes AND more than one inpatient visit in the past 30 days	IP Admission	30 Days

Submitter	Eligible Population	Intervention Trigger	Duration
St. Joseph's MC	Patients with a primary diagnosis of CHFAND more than one inpatient admission in the past 12 months	IP Admission	30 Days
University of Maryland MC	All patients excluding pregnancy or mental health as primary reason for admission; new active chemotherapy patient; and/or organ transplant within the past 12 months	IP Admission or ED Encounter	90 Days
Baltimore Washington MC	Patients with a primary diagnosis of CHF, COPD, Diabetes, or Sepsis AND more than three inpatient admissions or ED visits in the past 12 months	IP Admission or ED Encounter	180 Days
Charles Regional MC	Patients with a primary diagnosis of CHF, COPD, Diabetes, ESRD or Sickle Cell Disease AND more than one inpatient visit in the past 30 days or more than 3 inpatient stays within the past 6 months	IP Admission	30 Days
Baltimore Washington MC	Patients with a primary diagnosis of CHF, COPD, Diabetes, or Sepsis AND more than three inpatient admissions or ED visits in the past 12 months	IP Admission or ED Encounter	60 Days
Totally Linking Care	Patients with a readmission discharge (2 or more Admissions during past 30 days) with 2+ chronic conditions	IP Discharge	365 Days

Example: Medical DRGs with SOI 2 or 3 over 90 days

Index Provider	# Episodes	Total Paid A	Avg Paid	Index Provider	# Episodes	Total Paid	Avg Paid
Adventist Shady Grove Medical Center	2,041	\$31,793,898	\$15,578	MedStar Southern Maryland Hospital Center	1,462	\$20,273,473	\$13,867
Adventist Washington Adventist Hospital	1,040	\$15,771,579	\$15,165	MedStar Union Memorial Hospital	1,293	\$21,444,061	\$16,585
Anne Arundel Medical Center	3,415	\$45,170,289	\$13,227	Mercy Medical Center	733	\$14,710,216	\$20,069
Atlantic General Hospital	631	\$8,703,389	\$13,793	Meritus Medical Center	2,533	\$33,847,047	\$13,362
Bon Secours Hospital	274	\$4,050,820	\$14,784	Northwest Hospital Center	2,401	\$41,479,287	\$17,276
CalvertHealth Medical Center, Inc.	981	\$12,787,298	\$13,035	Peninsula Regional Medical Center	2,528	\$37,673,977	\$14,903
Carroll Hospital Center	2,113	\$32,944,655	\$15,591	Saint Agnes Hospital	2,033	\$32,434,776	\$15,954
Doctors' Community Hospital	1,603	\$27,035,088	\$16,865	Sinai Hospital of Baltimore	2,009	\$32,258,709	\$16,057
Fort Washington Hospital	559	\$7,983,685	\$14,282	Suburban Hospital	1,970	\$29,377,622	\$14,913
Frederick Memorial Hospital	2,859	\$39,800,550	\$13,921	UM Baltimore Washington Medical Center	3,055	\$42,949,807	\$14,059
Garrett County Memorial Hospital	313	\$4,118,164	\$13,157	UM Charles Regional Medical Center	1,350	\$18,175,498	\$13,463
Greater Baltimore Medical Center	2,267	\$33,616,096	\$14,828	UM Harford Memorial Hospital	841	\$11,699,881	\$13,912
Holy Cross Germantown Hospital	507	\$6,974,568	\$13,757	UM Laurel Regional Hospital	534	\$8,182,997	\$15,324
Holy Cross Hospital	1,545	\$22,433,418	\$14,520	UM Medical Center	1,332	\$29,389,149	\$22,064
Howard County General Hospital	2,662	\$35,272,029	\$13,250	UM Medical Center Midtown Campus	444	\$7,773,122	\$17,507
Johns Hopkins Bayview Medical Center	2,257	\$36,900,725	\$16,349	UM Prince George's Hospital Center	1,069	\$14,240,994	\$13,322
Johns Hopkins Hospital	2,338	\$42,383,608	\$18,128	UM Rehabilitation & Orthopaedic Institute	30	\$570,812	\$19,027
Levindale Hospital	356	\$6,069,748	\$17,050	UM Shore Medical Center at Chestertown	528	\$7,821,549	\$14,814
McCready Memorial Hospital	94	\$1,552,955	\$16,521	UM Shore Medical Center at Easton	2,163	\$33,007,908	\$15,260
MedStar Franklin Square Medical Center	3,586	\$55,830,939	\$15,569	UM St. Joseph Medical Center	2,192	\$31,784,518	\$14,500
MedStar Good Samaritan Hospital	1,606	\$23,561,576	\$14,671	UM Upper Chesapeake Medical Center	2,067	\$33,678,245	\$16,293
MedStar Harbor Hospital	964	\$14,590,265	\$15,135	Union Hospital of Cecil County	947	\$14,079,231	\$14,867
MedStar Montgomery Medical Center	1,561	\$24,610,977	\$15,766	Western Maryland Regional Medical Center	1,789	\$24,515,251	\$13,703
MedStar Saint Marys Hospital	1,303	\$17,199,001	\$13,200				

Similar Care Transformation Initiatives

Duration

90 Days

180 Days

30 Days

90 Days

30 Days

TBD

IP Discharge

IP Discharge

IP Admission

IP Admission

Submitter	Eligible Population	Intervention Trigger
St. Joseph's MC	Patients with no primary care physician AND more than one inpatient admission in the past 30 days	IP Admission
Howard County General	Howard County resident with 2+ hospital encounters in 365 days (IP, ED, OBS) AND discharge to home or home care; excludes deceased patients	IP Admission, ED

Howard County residents discharged to a SNF in Howard County AND

Patients admitted to one of the Nexus Montgomery hospitals with any

medical and an SOI of 3 or 4 AND discharged to a participating SNF

Baltimore City or County resident going home independently with a

agrees to enroll in CHA program and home visits

kit measurements and questions through iPad interactions

primary Diagnoses of CHF, COPD and Diabetes AND patients with a high-

risk score and 3+ hospitalizations and/or ED visits in one year AND patient

Patients diagnosed with HF, COPD, or Respiratory Failure AND have 2 or more inpatient admissions for the same diagnosis AND have specific social

criteria including Wifi access along with the ability to use and comply with

Howard

Country

General

Nexus

MedStar

System

Hospitals

Peninsula

Regional

Medical

Center

Montgomery

discharged to SNF

Next Steps for Care Transitions CTI

- HSCRC Staff will work on developing a 'lookback' and 'look forward' to identify whether a beneficiary has a certain claim type. This will allow the addition of extra criteria, such as:
 - Whether the beneficiary has a primary care physician (any office-based E&M claim);
 - ▶ Whether the beneficiary is discharged to the home (first claim post-discharge is NOT SNF).
- A similar framework for ED visits will be added.
- REMINDER: All hospitals will be eligible to participate in the Care Transition CTL
 - ▶ HSCRC will release guidance to hospitals on the Care Transition CTI following the November CT Steering Committee Meeting
 - A hospital that cannot fit their population into this framework should submit a separate CTI form to the HSCRC for future consideration in another thematic area
- NOTE: All hospitals can choose a base period that began prior to their interventions. However, the earliest base period for a hospital that chooses a look-back (e.g. 3 hospitalization in the prior 12 months) is 2017.

CTI Thematic Area #2: Palliative Care

Palliative Care – Proposed Interventions

- Patients are screened by a care manager or treatment team for appropriateness for referral to the Goals of Care/Palliative Care Team
- The Palliative Care Team consults patient to determine appropriateness for services and coordinates with hospital attending and community primary care
- Care Managers across the continuum ensure smooth transitions and hand offs as well as coordinate with other care providers in the community, including: home health, hospice, and skilled nursing facilities
- Services include medical care, emotional and social support, advanced care planning, and education for individuals with serious illness
- ▶ Palliative Care Team completes goals of care discussion and MOLST forms
- Palliative Telehealth Connecting Hospital to Home (PATCH)
- Offer an incentive for Oncologist and Hospice Providers to discuss Hospice and/or Palliative Care Options to high utilizer patients

Submitter	Eligible Population	Intervention Trigger	Duration
Frederick	Diagnosis of a chronic condition (CHF, COPD, Cancer, Dementia, ESRD, End Stage Liver Disease, Stroke)	IP Admission	TBD
JH Bayview	80+ years old AND diagnoses of sepsis, malignancy, or respiratory failure AND hospice care post discharge AND NPI of at least 1/3 palliative physicians	Discharge	90 days
MedStar Hospitals	SOI/ROM of 3-4 AND LOS >= 4	Discharge	TBD
GBMC	85+ years old OR stage 3 or 4 cancer diagnosis OR dementia diagnosis OR hip fracture diagnosis	IP/ED Admission AND Palliative care consult billed by GBMC palliative care provider	TBD
Holy Cross Hospital	All medical DRGs with ROM = 4	IP Admission	180 days
Holy Cross - Germantown	All medical DRGs with ROM = 4	IP Admission	180 days
Howard County General	80+ years old AND 3+ chronic conditions AND Howard county resident	Discharge AND - dx code of Palliative care OR - NPI linked to Palliative consult	TBD
Johns Hopkins Hospital	75+ years old AND APR-DRG 720 (sepsis), I33(respiratory failure), and/or dx of cancer	IP Admission	TBD
Doctors Community Hospital	65+ years old AND high risk with 2+ Admissions, ED visits, or Obs visits during past 90 days AND inpatient oncology claim	IP/ED Discharge AND List of 6 Palliative NPIs	120 days

Palliative Care Submissions: Discussion Questions

- Are these interventions sufficiently close to one another?
 - Is the clinical intervention substantially different if the intervention is initiated after a hospital admission versus initiated after a hospital discharge?
 - Is the clinical intervention different if it is triggered based on episodes initiated by a list of NPIs?
 - Does a shorter or longer post-discharge window indicate that the intervention is clinically different (e.g. 90 days versus 120 days; 90 days versus 180 days)?
- Are these substantially different populations?
 - ▶ Is it clinically different to trigger based on a set of diseases vs. SOI or ROM?
 - Do any of the disease sets overlap or are each proposed set clinically different?
 - Are the interventions clinically different if the patient population is 65+, 75+, 80+, or 85+ years of age?
- ▶ How different are these interventions compared to others (Primary Care Transformation, etc.) that target the same population?

Next Steps for Palliative Care CTI

- HSCRC Staff will create CTI population definitions based on the CT Steering Committee's feedback.
 - ▶ The initial population definitions will be shared at the November CT Steering Committee Meeting
 - ▶ The final population definitions will be shared at the December CT Steering Committee Meeting
- Once the population definitions have been finalized, hospitals will be given the opportunity to indicate whether they want to participate.
 - ▶ Hospitals may participate in the CTI regardless of whether they were the ones to propose the CTI
 - ▶ The TCOC Workgroup will begin discussing methods to ensure that a hospital is "meaningfully" participating in the CTI that they indicated

Next Steps

Next Steps and Further Submissions

- Send questions and CTI Assessment form submissions to: hscrc.care-transformation@maryland.gov
- Staff intend an ongoing CTI proposals process
 - CTI proposals must be submitted by Oct 25th to be considered at the Nov 8th CT Steering Committee Meeting
 - CTI proposals will be developed on a rolling basis, EARLIER submissions are better
- Future Meetings
 - Friday, November 8th, 2019, from 1-3 pm
 - ▶ Friday, December 6th, 2019, from 1-3 pm
 - Friday, January 10th, 2020, from 1-3 pm