

CTI Management

Cohort Creation

CTI Summary

CTI Detail

Export Analysis

Select CTI:

Meals on Wheels





CTI Summary: Meals on Wheels

All amounts standardized to performance period dollars

Participant:

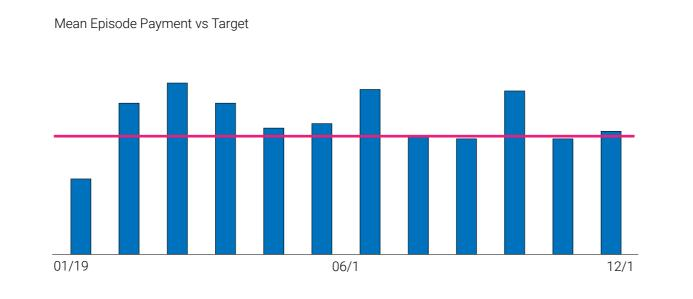
Peninsula Regional Medical Center 🗸

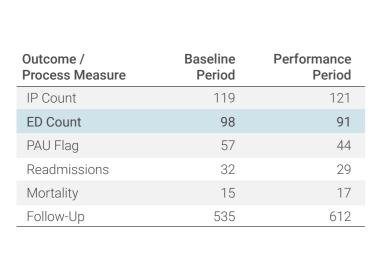
Performance Period:

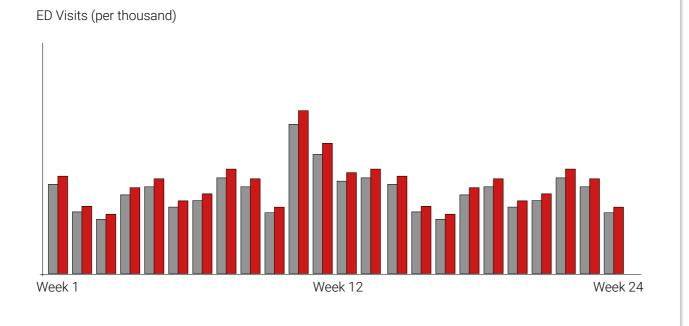
2019-01-01 - 2019-06-30 🗸

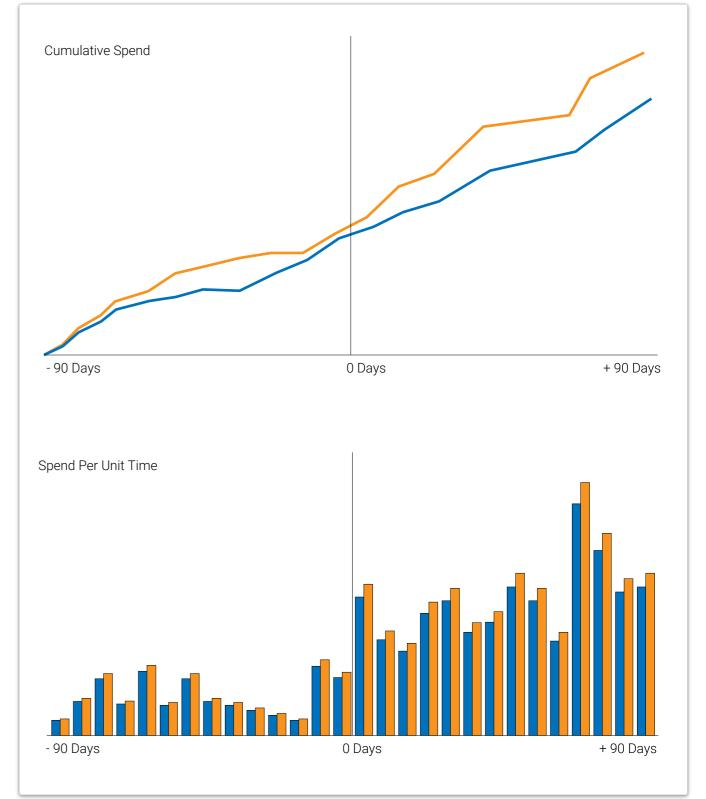
View population in MADE (requires PHI access for this facility)

	Baseline Period	Performance Period
Start Date	2018-01-01	2019-01-01
End Date	2018-06-30	2019-06-30
Beneficiaries	898	915
Beneficiary Episodes	1,159	1,245
Total Payments	\$6,836,941	\$6,323,355
PMPE	\$5,899	\$5,079
Target PMPE		\$5,322
Savings PMPE		\$820
Total Savings		\$513,586
Total Savings %		7.5%
Inflation Factor		2.1%









Care Transformation Profiler

CTI Management

Cohort Creation

CTI Summary

CTI Detail

Export Analysis

Select CTI:

Meals on Wheels





CTI Detail: Meals on Wheels

All amounts standardized to performance period dollars

Participant:

Peninsula Regional Medical Center 🗸

Performance Period:

2019-01-01 - 2019-06-30 🗸

View population in MADE (requires PHI access for this facility)

Baseline Period (2018-01-01 to 2018-06-30)

Claim Type	Episodes	% of Total Episodes	Claim Payment Amount	% of Total Claim Payment Amount	Per Episode
Inpatient	566	7.4%	\$1,775,268	45.1%	\$2,220
Physician	1,179	76.3%	\$2,009,429	25.0%	\$1,178
Outpatient	211	18.8%	\$1,769,249	11.2%	\$304
SNF	449	2.6%	\$476,883	10.6%	\$287
ННА	839	3.6%	\$415,638	4.8%	\$130
Hospice	132	1.4%	\$149,050	2.0%	\$53
DME	300	17.1%	\$93,902	1.3%	\$36
Grand Total	1,159	100.0%	\$6,836,941	100.0%	\$5,899

Age	Male	Female	Total
< 65	32 (3.6%)	29 (3.2%)	29 (3.2%)
65 - 70	98 (10.9%)	105 (11.5%)	105 (11.5%)
70 - 75	218 (24.3%)	202 (22.1%)	202 (22.1%)
75 - 80	171 (19.0%)	179 (19.6%)	179 (19.6%)
80 - 85	12 (1.3%)	17 (1.9%)	17 (1.9%)
85 - 90	13 (1.4%)	15 (1.6%)	15 (1.6%)
> 90	12 (1.3%)	11 (1.2%)	11 (1.2%)
Null	342 (38.1%)	357 (39.0%)	357 (39.0%)
Total	465	450	915

Race Code Description	Beneficiaries
Null	29 (3.2%)
Asian	105 (11.5%)
Black	202 (22.1%)
Hispanic	179 (19.6%)
Native American	17 (1.9%)
Other	15 (1.6%)
Unknown	11 (1.2%)
White	357 (39.0%)
Total	915

County	Episodes	% of Total Episodes	Claim Payment Amount	% of Total Claim Payment Amount	Per Episode
Montgomery	566	7.4%	\$1,775,268	45.1%	\$3,220
Frederick	1,179	76.3%	\$2,009,429	25.0%	\$4,820
Howard	211	18.8%	\$1,769,249	11.2%	\$6,132
Carroll	449	2.6%	\$476,883	10.6%	\$4,920
Garrett	839	3.6%	\$415,638	4.8%	\$5,720
Kent	132	1.4%	\$149,050	2.0%	\$5,990
Other	300	17.1%	\$93,902	1.3%	\$5,620
Grand Total	1,159	100.0%	\$6,836,941	100.0%	\$5,899

Performance Period (2019-01-01 to 2019-06-30)

Claim Type	Episodes	% of Total Episodes	Claim Payment Amount	% of Total Claim Payment Amount	Per Episode
Inpatient	566	7.4%	\$1,775,268	45.1%	\$2,220
Physician	1,179	76.3%	\$2,001,429	25.0%	\$978
Outpatient	211	18.8%	\$1,269,249	11.2%	\$304
SNF	449	2.6%	\$376,883	10.6%	\$287
ННА	839	3.6%	\$315,638	4.8%	\$130
Hospice	132	1.4%	\$149,050	2.0%	\$53
DME	300	17.1%	\$93,902	1.3%	\$36
Grand Total	1,245	100.0%	\$6,323,355	100.0%	\$5,079

Age	Male	Female	Total
< 65	32 (3.6%)	29 (3.2%)	29 (3.2%)
65 - 70	98 (10.9%)	105 (11.5%)	105 (11.5%)
70 - 75	218 (24.3%)	202 (22.1%)	202 (22.1%)
75 - 80	171 (19.0%)	179 (19.6%)	179 (19.6%)
80 - 85	12 (1.3%)	17 (1.9%)	17 (1.9%)
85 - 90	13 (1.4%)	15 (1.6%)	15 (1.6%)
> 90	12 (1.3%)	11 (1.2%)	11 (1.2%)
Null	342 (38.1%)	357 (39.0%)	357 (39.0%)
Total	458	440	898

Race Code Description	Beneficiaries
Null	32 (3.6%)
Asian	98 (10.9%)
Black	218 (24.3%)
Hispanic	171 (19.0%)
Native American	12 (1.3%)
Other	13 (1.4%)
Unknown	12 (1.3%)
White	342 (38.1%)
Total	898

County	Episodes	% of Total Episodes	Claim Payment Amount	% of Total Claim Payment Amount	Per Episode
Montgomery	566	7.4%	\$1,775,268	45.1%	\$3,220
Frederick	1,179	76.3%	\$2,009,429	25.0%	\$4,820
Howard	211	18.8%	\$1,769,249	11.2%	\$5,832
Carroll	449	2.6%	\$476,883	10.6%	\$4,920
Garrett	839	3.6%	\$415,638	4.8%	\$5,320
Kent	132	1.4%	\$149,050	2.0%	\$5,290
Other	300	17.1%	\$93,902	1.3%	\$5,120
Grand Total	1,245	100.0%	\$6,323,355	100.0%	\$5,079