The MARYLAND HEALTH SERVICES COST REVIEW COMMISSION

# **University of Maryland**

# **Charles Regional Medical Center**

FY 2018 Community Benefit Narrative Report

PART ONE: ORIGINAL NARRATIVE SUBMISSION

#### Q1. Introduction:

#### COMMUNITY BENEFIT NARRATIVE REPORTING INSTRUCTIONS

The Maryland Health Services Cost Review Commission's (HSCRC's or Commission's) Community Benefit Report, required under §19-303 of the Health General Article, Maryland Annotated Code, is the Commission's method of implementing a law that addresses the growing interest in understanding the types and scope of community benefit activities conducted by Maryland's nonprofit hospitals.

The Commission developed a two-part community benefit reporting system that includes an inventory spreadsheet that collects financial and quantitative information and a narrative report to strengthen and supplement the inventory spreadsheet. The guidelines and inventory spreadsheet were guided, in part, by the VHA, CHA, and others' community benefit reporting experience, and was then tailored to fit Maryland's unique regulatory environment. This reporting tool serves as the narrative report. The instructions and process for completing the inventory spreadsheet remain the same as in prior years. The narrative is focused on (1) the general demographics of the hospital community, (2) how hospitals determined the needs of the communities they serve, (3) hospital community benefit administration, and (4) community benefit external collaboration to develop and implement community benefit atives.

The Commission moved to an online reporting format beginning with the FY 2018 reports. In this new template, responses are now mandatory unless marked as optional. If you submit a report without responding to each question, your report may be rejected. You would then be required to fill in the missing answers before resubmitting. Questions that require a narrative response have a limit of 20,000 characters. This report need not be completed in one session and can be opened by multiple users.

For technical assistance, contact HCBHelp@hilltop.umbc.edu.

#### Q2. Section I - General Info Part 1 - Hospital Identification

Q3. Please confirm the information we have on file about your hospital for FY 2018.

	Is this information	tion correct?	
	Yes	No	If no, please provide the correct information here:
The proper name of your hospital is: UM Charles Regional Medical Center	O	0	
Your hospital's ID is: 210035	c	0	
Your hospital is part of the hospital system called University of Maryland Medical System.	o	0	
Your hospital was licensed for 109 beds during FY 2018.	c	0	
Your hospital's primary service area includes the following zip codes: 20601, 20602, 20603, 20640, 20646, 20695	o	0	
Your hospital shares some or all of its primary service area with the following hospitals: None	c	0	

Q4. The next two questions ask about the area where your hospital directs its community benefit efforts, called the Community Benefit Service Area. You may find these community health statistics useful in preparing your responses.

Q5. (Optional) Please describe any other community health statistics that your hospital uses in its community benefit efforts.

The 2017 Maryland Vital Statistics Report is used for birth and death data by race, along with life expectancy data, infant mortality data by race. The Maryland Department of Planning is also a source of population data for Charles County. The Maryland State Health Improvement Process data measures provide information on health disparities and hospitalization/ED visit rates by health conditions such as diabetes and heart disease prevalence and mental health and substance use ED visit rates. Additionally, cancer incidence and mortality are available through the 2017 Cigarette Restitution Fund Program's Cancer in Maryland Report. The Maryland Behavioral Risk Factor Surveillance System is used to determine estimates for adult obesity and overweight. The Youth Risk Behavior Survey provides an obesity estimate for youth aged 13-18 years. The Maryland Sexually Transmitted Infections Program at the Maryland Department of Health provides Chlamydia and gonorrhea rates for the county. The Maryland Physician Workforce Study provides information on physician shortages in Southern Maryland. Health Professional Shortage Areas are viewed on the HRSA website. Medicaid data is accessed through the e-health Medicaid database for Maryland.

Q6. (Optional) Please attach any files containing community health statistics that your hospital uses in its community benefit efforts.

Charles County Community Health Statistics.doc 68.5KB application/msword

#### Q7. Section I - General Info Part 2 - Community Benefit Service Area

Q8. Please select the county or counties located in your hospital's CBSA.

Allegany County

Anne Arundel County

Baltimore City

Baltimore County

Charles County

Prince George's County

Queen Anne's County

Somerset County

St. Mary's County

Calvert County Caroline County Carroll County Cecil County Harford County
Howard County
Kent County
Montgomery County

Talbot County
Talbot County
Washington County
Wicomico County
Worcester County

(0) Please check all Allegary County ZIP codes located in your hospital's CBSA.

Principle effort state and altight proble for Antipacident.

Q10. Please check all Anne Annolel County ZIP codes located in your hospital's CBSA.

Principle effort and angulaped to the responsivel.

Qff. Please check all Entireore City ZIP codes located in your hospita's CESA.

This paratics are not applying to be respectivel.

Q12. Please check all Baltimore County ZIP codes located in your hospital's CBSA.

This paratice was not any layed to fee respectively.

Q12. Please check all Calvert County ZIP codes located in your hospita's CBSA.

This question was not displayed to the respondent.

(214) Please check all Caroline County ZIP codes located in your hospita's CBSA.

Price que effore avec not altigraphed to the respectively.

Q15. Please check all Carroll County ZIP codes located in your hospita's CBISA.

Philippe of the search of any hyperblacking employment.

Q15. Please check all Geol County ZIP codes located in your hospita's CBSA.

This parallel are not implaying to the responsivel.

Q17. Please check all Charles County ZIP codes located in your hospital's CBSA.

<b>2</b> 20601	<b>✓</b> 20632	20662
20602	<b>2</b> 20637	20664
<b>2</b> 20603	<b>2</b> 20640	20675
<b>2</b> 20607	<b>2</b> 20645	20677
20611	<b>2</b> 20646	20693
<b>2</b> 20616	<b>2</b> 20658	20695
<b>₩</b> 20622	<b>₩</b> 20659	

Q18, Please check all Dorchester County ZIP codes located in your hospital's DBSA.

This quantizes was not single part to the responsivel.

Q19. Please check all Frederick County ZIP codes located in your hospital's CBSA.

This guardies was not stightput to the respondent.

(320, Please check all Garrell County ZIP codes located in your hospital's CBSA.

This parallel was not displayed to the respectivel.

Q21. Please check all Harford County ZIP codes located in your hospita's CBISA.

This gas show was not stightput to the responsibility

Q22. Please check all Haven't County ZIP codes located in your hospital's CBSA.

This paratic seas of signaports for respectivel.

Q22. Please check all Kent County ZIP codes located in your hospital's CBSA.

This parallel are not applying to be respondent.

(324, Please check all Montgomery County ZIP codes located in your hospita's CBSA.

This question was not stightput to the respondent.

Q25. Please check all Prince George's County ZIP codes located in your haspita's CBSA.

This question was not stightput to the responsivel.

Q25. Please check all Queen Arme's County ZIP codes located in your hospita's QBSA.

This paration was not anytapart to the responsest.

(227) Please check all Somerset County ZIP codes located in your hospital's CBSA.

Processes after seaso and attight problem for responsibility

(22), Please check all St. Mary's County ZIP codes located in your hospital's CBSA.

This question was not displayed to the respondent.

(329) Please check all Talbot County ZIP codes located in your hospita's CBSA.

This question was not deployed to the respondent.

(23). Please check all Washington County ZIP codes located in your hospital's CBSA.

This paratice was not stightput to the responsivel.

(221) Please check all Waternico County ZIP codes located in your hospital's CBSA.

This quantities was not stightput to the responsibilit

Q22. Please check all Worcester County ZIP codes located in your haspital's CBSA.

This parallel was not stiplayed to for respondent.

#### Q33. How did your hospital identify its CBSA?

Based on ZIP codes in your Financial Assistance Policy. Please describe.



Based on ZIP codes in your global budget revenue agreement. Please describe.



Based on patterns of utilization. Please describe.



The Community Benefit Service Area for the University Of Maryland Charles Regional Medical Center is all 28 zip codes located within the borders of Charles County. This includes the seven zip codes identified above as the Primary Service Area. The University of Maryland Charles Regional Medical Center is Charles County's only hospital and, as such, serves the residents of the entire county.

Q34. (Optional) Is there any other information about your hospital's Community Benefit Service Area that you would like to provide?

The Community Benefit Service Area for the University of Maryland Charles Regional Medical Center is all 28 zip codes located within the borders of Charles County. This includes the seven zip codes identified as the Primary Service Area. The University of Maryland Charles Regional Medical Center is Charles County's only hospital and, as such, serves the residents of the entire county Zip code level data shows where the most vulnerable populations reside in Charles County. The zip codes of Waldor (Zo601, 20602, 20603), White Plains (20695), and Indian Head (20640) represent the geographic areas where the most vulnerable populations reside in Charles County. The lowest average life expectancy is found in 20640, Indian Head, at 74.7 years. The highest Medicaid enrollment rate was in 20602, Waldorf. The highest percentage of low birth weight babies was in 20695, White Plains. The highest WIC participation rate was in 20602, Waldorf. The 2006-2011 All-cause mortality for Indian Head was 942.6 per 100,000, above the Maryland state rate. The 2006-2010 heart disease mortality for Indian Head was 232.3, also above the Maryland state rate.

Q36. Provide a link to your hospital's mission statement.

https://www.umms.org/charles/about-us/mission-values

Q37. Is your hospital an academic medical center?

Q38. (Optional) Is there any other information about your hospital that you would like to provide?

Q39. (Optional) Please upload any supplemental information that you would like to provide.

Q40. Section II - CHNA Part 1 - Timing & Format

Q41. Within the past three fiscal years, has your hospital conducted a CHNA that conforms to IRS requirements?

Yes
No

Q42. Please explain why your hospital has not conducted a CHNA that conforms to IRS requirements, as well as your hospital's plan and timetrame for completing a CHNA.

This quantizes was not alignaphic to the responsivel.

Q43. When was your hospital's first-ever CHNA completed? (MM/DD/YYYY)

01/01/1994

Q44. When was your hospital's most recent CHNA completed? (MM/DD/YYYY)

06/30/2015

Q45. Please provide a link to your hospital's most recently completed CHNA.

https://www.umms.org/charles/community/assessment-implementation-plan

Q46. Did you make your CHNA available in other formats, languages, or media?

C Yes

Q47. Please describe the other formats in which you made your CHNA available.

The executive summary and health improvement plan are available in paper form. Additionally, the results of the CHNA were presented to the local health improvement coalition with a PowerPoin presentation. The report is available on the Charles County Department of Health website at charlescountyhealth.org.

#### Q48. Section II - CHNA Part 2 - Participants

Q49. Please use the table below to tell us about the internal participants involved in your most recent CHNA.

	N/A - Person or Organization	Position or	Member of CHNA	Participated in development	on	Participated in primary	Participated in identifying	Participated in identifying community	Provided secondary	Other	Other - If you selected "Other (explain)," please type your explanation
	was not Involved	does not exist	Committee	of CHNA process	best practices	data collection	priority health needs	to meet health needs	health data	(explain)	below:
CB/ Community Health/Population Health Director (facility level)											Manager of Population Health is the role at the facility level, no Director position exist.
	N/A - Person or Organization was not Involved	Position or Department	Member of CHNA Committee	Participated in development of CHNA process	on	Participated in primary data collection	Participated in identifying priority health needs	Participated in identifying community resources to meet health needs	Provided secondary health data	Other (explain)	Other - If you selected "Other (explain)," please type your explanation below:
CB/ Community Health/ Population Health Director (system level)											
	N/A - Person or Organization was not Involved	Position or Department	Member of CHNA Committee	Participated in development of CHNA process	on	Participated in primary data collection	Participated in identifying priority health needs	Participated in identifying community resources to meet health needs	Provided secondary health data	Other (explain)	Other - If you selected "Other (explain)," please type your explanation below:
Senior Executives (CEO, CFO, VP, etc.) (facility level)											
	N/A - Person or Organization was not Involved	Position or Department	Member of CHNA Committee	Participated in development of CHNA process	on	Participated in primary data collection	Participated in identifying priority health needs	Participated in identifying community resources to meet health needs	Provided secondary health data	Other (explain)	Other - If you selected "Other (explain)," please type your explanation below:
Senior Executives (CEO, CFO, VP, etc.) (system level)											Senior Vice President of Gov't, Regulatory Affairs and Community Health
	N/A - Person or Organization was not Involved	Position or Department	Member of CHNA Committee	development	on	Participated in primary data collection	Participated in identifying priority health needs	Participated in identifying community resources to meet health needs	Provided secondary health data	Other (explain)	Other - If you selected "Other (explain)," please type your explanation below:
Board of Directors or Board Committee (facility level)											
	N/A - Person or Organization was not Involved	Position or Department	Member of CHNA Committee	Participated in development of CHNA process	on	Participated in primary data collection	Participated in identifying priority health needs	identifying	Provided secondary health data	Other (explain)	Other - If you selected "Other (explain)," please type your explanation below:
Board of Directors or Board Committee (system level)											
	N/A - Person or Organization was not Involved	Position or Department	Member of CHNA Committee	Participated in development of CHNA process	on	Participated in primary data collection	Participated in identifying priority health needs	Participated in identifying community resources to meet health needs	Provided secondary health data	Other (explain)	Other - If you selected "Other (explain)," please type your explanation below:
Clinical Leadership (facility level)											
	N/A - Person or Organization was not Involved	Position or Department	Member of CHNA Committee	Participated in development of CHNA process	on	Participated in primary data collection	Participated in identifying priority health needs	Participated in identifying community resources to meet health needs	Provided secondary	Other (explain)	Other - If you selected "Other (explain)," please type your explanation below:
Clinical Leadership (system level)											
	N/A - Person or Organization was not Involved	Position or Department	Member of CHNA Committee	Participated in development of CHNA process	on	Participated in primary data collection	Participated in identifying priority health needs	Participated in identifying community resources to meet health needs	Provided secondary	Other (explain)	Other - If you selected "Other (explain)," please type your explanation below:
Population Health Staff (facility level)											

	N/A - Person or Organization was not Involved		Member of CHNA Committee	Participated in development of CHNA process	on	Participated in primary data collection	Participated in identifying priority health needs	Participated in identifying community resources to meet health needs	Provided secondary health data	Other (explain)	Other - If you selected "Other (explain)," please type your explanation below:
Population Health Staff (system level)	N/A - Person	N/A -		Participated		Participated	Participated	Participated in identifying	Provided		
	or Organization was not Involved	Department	Member of CHNA Committee	in development of CHNA process	on CHNA best practices	in primary data collection	identifying priority health needs	community resources to meet health needs	secondary health data	Other (explain)	Other - If you selected "Other (explain)," please type your explanation below:
Community Benefit staff (facility level)											
	N/A - Person or Organization was not Involved	Department	Member of CHNA Committee	Participated in development of CHNA process	on	Participated in primary data collection	Participated in identifying priority health needs	Participated in identifying community resources to meet health needs	Provided secondary health data	Other (explain)	Other - If you selected "Other (explain)," please type your explanation below:
Community Benefit staff (system level)											
	N/A - Person or Organization was not Involved		Member of CHNA Committee	development	on	Participated in primary data collection	Participated in identifying priority health needs	Participated in identifying community resources to meet health needs	Provided secondary health data	Other (explain)	Other - If you selected "Other (explain)," please type your explanation below:
Physician(s)											
	N/A - Person or Organization was not Involved	Department	Member of CHNA Committee	Participated in development of CHNA process	on	Participated in primary data collection	Participated in identifying priority health needs	Participated in identifying community resources to meet health needs	Provided secondary health data	Other (explain)	Other - If you selected "Other (explain)," please type your explanation below:
Nurse(s)											
	N/A - Person or Organization was not Involved	Department	Member of CHNA Committee	development	on	Participated in primary data collection	Participated in identifying priority health needs	Participated in identifying community resources to meet health needs	Provided secondary health data	Other (explain)	Other - If you selected "Other (explain)," please type your explanation below:
Social Workers											
	N/A - Person or Organization was not Involved	Department	Member of CHNA Committee	development	on	Participated in primary data collection	Participated in identifying priority health needs	Participated in identifying community resources to meet health needs	secondary	Other (explain)	Other - If you selected "Other (explain)," please type your explanation below:
Community Benefit Task Force											
	N/A - Person or Organization was not Involved	Department	Member of CHNA Committee	development	on	Participated in primary data collection	Participated in identifying priority health needs	Participated in identifying community resources to meet health needs	Provided	Other (explain)	Other - If you selected "Other (explain)," please type your explanation below:
Hospital Advisory Board											
	N/A - Person or Organization was not Involved	Position or Department	Member of CHNA Committee	development	on	Participated in primary data collection	Participated in identifying priority health needs	Participated in identifying community resources to meet health needs	Provided secondary	Other (explain)	Other - If you selected "Other (explain)," please type your explanation below:
Other (specify)											

	N/A - Person or Organization was not Involved	N/A - Position or Department does not exist	Member of	development of CHNA	on	Participated in primary data collection	Participated in identifying priority health needs	Participated in identifying community resources to meet health needs	Provided secondary health data	Other (explain)	Other - If you selected "Other (explain)," please type your explanation below:
--	---	---	-----------	------------------------	----	--	--	---	---	--------------------	---

#### Q50. Section II - CHNA Part 2 - Participants (continued)

Q51. Please use the table below to tell us about the external participants involved in your most recent CHNA.

				CF	INA Activities					Click to write Column 2
	N/A - Person or Organization was not involved		Participated int he development of the CHNA process	on CHNA	Participated in primary data collection	Participated in identifying priority health needs	Participated in identifying community resources to meet health needs	Provided secondary health data	Other (explain)	Other - If you selected "Other (explain)," please type your explanation below:
Other Hospitals Please list the hospitals here:										
	N/A - Person or Organization was not involved	Member of CHNA	Participated int he development of the CHNA process	on CHNA	Participated in primary data collection	Participated in identifying priority health needs	Participated in identifying community resources to meet health needs	Provided secondary health data	Other (explain)	Other - If you selected "Other (explain)," please type your explanation below:
Local Health Department Please list the Local Health Departments here: Charles County Department of Health										
	N/A - Person or Organization was not involved	Member of CHNA	Participated int he development of the CHNA process	on CHNA	Participated in primary data collection	Participated in identifying priority health needs	Participated in identifying community resources to meet health needs	Provided secondary health data	Other (explain)	Other - If you selected "Other (explain)," please type your explanation below:
Local Health Improvement Coalition Please list the LHICs here: Partnerships for a Healthier Charles County										
	N/A - Person or Organization was not involved	Member of CHNA	Participated int he development of the CHNA process	on CHNA	Participated in primary data collection	Participated in identifying priority health needs	Participated in identifying community resources to meet health needs	Provided secondary health data	Other (explain)	Other - If you selected "Other (explain)," please type your explanation below:
Maryland Department of Health										
	N/A - Person or Organization was not involved	Member of CHNA	Participated int he development of the CHNA process	on	Participated in primary data collection	Participated in identifying priority health needs	Participated in identifying community resources to meet health needs	Provided secondary health data	Other (explain)	Other - If you selected "Other (explain)," please type your explanation below:
Maryland Department of Human Resources										
	N/A - Person or Organization was not involved	Member of CHNA	Participated int he development of the CHNA process	on CHNA best	Participated in primary data collection	Participated in identifying priority health needs	Participated in identifying community resources to meet health needs	Provided secondary health data	Other (explain)	Other - If you selected "Other (explain)," please type your explanation below:
Maryland Department of Natural Resources										
	N/A - Person or Organization was not involved	Member of CHNA	Participated int he development of the CHNA process	on CHNA	Participated in primary data collection	Participated in identifying priority health needs	Participated in identifying community resources to meet health needs	Provided secondary health data	Other (explain)	Other - If you selected "Other (explain)," please type your explanation below:
Maryland Department of the Environment										
	N/A - Person or Organization was not involved	Member of CHNA	Participated int he development of the CHNA process	on CHNA	Participated in primary data collection	Participated in identifying priority health needs	Participated in identifying community resources to meet health needs	Provided secondary health data	Other (explain)	Other - If you selected "Other (explain)," please type your explanation below:

Maryland Department of Transportation										
	N/A - Person or Organization was not involved	Member of CHNA	Participated int he development of the CHNA process	on	Participated in primary data collection	Participated in identifying priority health needs	Participated in identifying community resources to meet health needs	Provided secondary health data	Other (explain)	Other - If you selected "Other (explain)," please type your explanation below:
Maryland Department of Education										
	N/A - Person or Organization was not involved	Member of CHNA	Participated int he development of the CHNA process	on CHNA	Participated in primary data collection	Participated in identifying priority health needs	Participated in identifying community resources to meet health needs	Provided secondary health data	Other (explain)	Other - If you selected "Other (explain)," please type your explanation below:
Area Agency on Aging Please list the agencies here: Charles County Department of Community Services										
	N/A - Person or Organization was not involved	Member of CHNA	Participated int he development of the CHNA process	on CHNA	Participated in primary data collection	Participated in identifying priority health needs	Participated in identifying community resources to meet health needs		Other (explain)	Other - If you selected "Other (explain)," please type your explanation below:
Local Govt. Organizations Please list the organizations here: Charles County Government										
	N/A - Person or Organization was not involved	Member of CHNA	Participated int he development of the CHNA process	on	Participated in primary data collection	Participated in identifying priority health needs	Participated in identifying community resources to meet health needs	Provided secondary health data	Other (explain)	Other - If you selected "Other (explain)," please type your explanation below:
Faith-Based Organizations										
	N/A - Person or Organization was not involved		Participated int he development of the CHNA process	Advised on CHNA best practices	Participated in primary data collection	Participated in identifying priority health needs	Participated in identifying community resources to meet health needs	Provided secondary health data	Other (explain)	Other - If you selected "Other (explain)," please type your explanation below:
School - K-12 Please list the schools here: Charles County Public Schools										
	N/A - Person or Organization was not involved	Member of CHNA	Participated int he development of the CHNA process	on	Participated in primary data collection	Participated in identifying priority health needs	Participated in identifying community resources to meet health needs		Other (explain)	Other - If you selected "Other (explain)," please type your explanation below:
School - Colleges and/or Universities Please list the schools here: College of Southern Maryland										
	N/A - Person or Organization was not involved	Member of CHNA	Participated int he development of the CHNA process	on CHNA	Participated in primary data collection	Participated in identifying priority health needs	Participated in identifying community resources to meet health needs	Provided secondary health data	Other (explain)	Other - If you selected "Other (explain)," please type your explanation below:
School of Public Health Please list the schools here:										
	N/A - Person or Organization was not involved	Member of CHNA	Participated int he development of the CHNA process	on CHNA	Participated in primary data collection	Participated in identifying priority health needs	Participated in identifying community resources to meet health needs	Provided secondary health data	Other (explain)	Other - If you selected "Other (explain)," please type your explanation below:
School - Medical School Please list the schools here:										
	N/A - Person or Organization was not involved	Member of CHNA	development of the CHNA	on CHNA	Participated in primary data collection	Participated in identifying priority health needs	Participated in identifying community resources to meet health needs	Provided secondary health data	Other (explain)	Other - If you selected "Other (explain)," please type your explanation below:
School - Nursing School Please list the schools here:										

	N/A - Person or Organization was not involved	Member of CHNA	Participated int he development of the CHNA process	on	Participated in primary data collection	Participated in identifying priority health needs	Participated in identifying community resources to meet health needs	Provided secondary health data	Other (explain)	Other - If you selected "Other (explain)," please type your explanation below:
School - Dental School Please list the schools here:										
	N/A - Person or Organization was not involved	Member of CHNA	Participated int he development of the CHNA process	on	Participated in primary data collection	Participated in identifying priority health needs	Participated in identifying community resources to meet health needs	Provided secondary health data	Other (explain)	Other - If you selected "Other (explain)," please type your explanation below:
School - Pharmacy School Please list the schools here:										
	N/A - Person or Organization was not involved	Member of CHNA	Participated int he development of the CHNA process	on CHNA	Participated in primary data collection	Participated in identifying priority health needs	Participated in identifying community resources to meet health needs	Provided secondary health data	Other (explain)	Other - If you selected "Other (explain)," please type your explanation below:
Behavioral Health Organizations Please list the organizations here: Charles County Department of Health's Substance Use and Mental Health Clinics, Charles County Local Behavioral Health Authority, Center for Children								▼		
	N/A - Person or Organization was not involved	Member of CHNA	Participated int he development of the CHNA process	on CHNA	Participated in primary data collection	Participated in identifying priority health needs	Participated in identifying community resources to meet health needs	Provided secondary health data	Other (explain)	Other - If you selected "Other (explain)," please type your explanation below:
Social Service Organizations Please list the organizations here: Charles County Department of Social Services										
	N/A - Person or Organization was not involved	Member of CHNA	Participated int he development of the CHNA process	on CHNA	Participated in primary data collection	Participated in identifying priority health needs	Participated in identifying community resources to meet health needs	Provided secondary health data	Other (explain)	Other - If you selected "Other (explain)," please type your explanation below:
Post-Acute Care Facilities – please list the facilities here: Sagepoint, Fenwick Landing, The Charleston Senior Community, Genesis, Restore Health, Morningside, Hospice of Charles County										
	N/A - Person or Organization was not involved	Member of CHNA	Participated int he development of the CHNA process	on	Participated in primary data collection	Participated in identifying priority health needs	Participated in identifying community resources to meet health needs		Other (explain)	Other - If you selected "Other (explain)," please type your explanation below:
Community/Neighborhood Organizations Please list the organizations here: United Way of Charles County, Health Partners Inc., local extension service, Lifelong Learning Center										
	N/A - Person or Organization was not involved	Member of CHNA	Participated int he development of the CHNA process	on CHNA	Participated in primary data collection	Participated in identifying priority health needs	Participated in identifying community resources to meet health needs	Provided secondary health data	Other (explain)	Other - If you selected "Other (explain)," please type your explanation below:
Consumer/Public Advocacy Organizations Please list the organizations here: Lifestyles of Maryland, Inc. , Charles County Service and Advocacy Council										
	N/A - Person or Organization was not involved	Member of CHNA	Participated int he development of the CHNA process	on CHNA	Participated in primary data collection	Participated in identifying priority health needs	Participated in identifying community resources to meet health needs	Provided secondary health data	Other (explain)	Other - If you selected "Other (explain)," please type your explanation below:
Other If any other people or organizations were involved, please list them here:										
White Plains Primary Care	N/A - Person or Organization was not involved	Member of CHNA	Participated int he development of the CHNA process	on CHNA	Participated in primary data collection	Participated in identifying priority health needs	Participated in identifying community resources to meet health needs	Provided secondary health data	Other (explain)	Other - If you selected "Other (explain)," please type your explanation below:

#### Q52. Section II - CHNA Part 3 - Follow-up

Q53. Has your hospital adopted an implementation strategy following its most recent CHNA, as required by the IRS?

Yes
No

Q54. Please enter the date on which the implementation strategy was approved by your hospital's governing body.

05/26/2015

Q55. Please provide a link to your hospital's CHNA implementation strategy.

https://www.umms.org/charles/community/assessment-implementation-plan

(25). Please explain why your hospital has not adopted an implementation strategy. Please include whether the hospital has a plan and/or a limetrane for an implementation strategy.

Philippine and an and an analysis of the responsively

Q57. Please select the health needs identified in your most recent CHNA. Select all that apply even if a need was not addressed by a reported initiative.

Access to Health Services: Health Insurance	Family Planning	Older Adults
Access to Health Services: Practicing PCPs	Food Safety	Oral Health
Access to Health Services: Regular PCP Visits	Genomics	Physical Activity
Access to Health Services: ED Wait Times	Global Health	Preparedness
Adolescent Health	Health Communication and Health Information Technology	Respiratory Diseases
Arthritis, Osteoporosis, and Chronic Back Conditions	Health-Related Quality of Life & Well-Being	Sexually Transmitted Diseases
Blood Disorders and Blood Safety	Hearing and Other Sensory or Communication Disorders	Sleep Health
Cancer	Heart Disease and Stroke	Social Determinants of Health
Chronic Kidney Disease	<b>HIV</b>	Substance Abuse
Community Unity	Immunization and Infectious Diseases	Telehealth
Dementias, Including Alzheimer's Disease	Injury Prevention	Tobacco Use
Diabetes	Lesbian, Gay, Bisexual, and Transgender Health	Violence Prevention
Disability and Health	Maternal & Infant Health	Vision
Educational and Community-Based Programs	Mental Health and Mental Disorders	Wound Care
Emergency Preparedness	✓Nutrition and Weight Status	Other (specify) Unnecessary Hospital Utilization

Environmental Health

Q58. Please describe how the needs and priorities identified in your most recent CHNA compare with those identified in your previous CHNA.

After the 2012 Charles County Community Health Needs Assessment Report, 11 health priorities were identified to address the health needs of Charles County. While honorable, this level of community initiatives was too great to make a large or lasting impact on the county. Therefore, in 2015, the Charles County Community Health Needs Assessment Committee used the Hanlon Method as a way to prioritize the most critical health needs and become more focused on community wide initiatives. Three priorities were chosen: Chronic Disease Prevention and Management, Behavioral Health, and Access to Care. Within Chronic Disease Prevention and Management, health topics include Physician Recruitment and Retention, Social Determinants of Health, and Unnecessary Hospital Utilization. Finally, the Behavioral Health priority includes Substance use disorders and Mental Health disorders.

Q59. (Optional) Please use the box below to provide any other information about your CHNA that you wish to share.

Q60. (Optional) Please attach any files containing information regarding your CHNA that you wish to share.

Q61. Section III - CB Administration Part 1 - Participants

					Activitie	s					
	N/A - Person or Organization was not Involved	Position or	Selecting health needs that will be targeted	Selecting the initiatives that will be supported	Determining how to evaluate the impact of initiatives	Providing funding for CB activities	Allocating budgets for individual initiativves	Delivering CB initiatives	Evaluating the outcome of CB initiatives	Other (explain)	Other - If you selected "Other (explain)," please type your explanation below:
CB/ Community Health/Population Health Director (facility level)											Manager of Population Health Management
	N/A - Person or Organization was not Involved	Position or	that will be	Selecting the initiatives that will be supported	Determining how to evaluate the impact of initiatives	funding for CB	Allocating budgets for individual initiativves	Delivering CB initiatives	Evaluating the outcome of CB initiatives	Other (explain)	Other - If you selected "Other (explain)," please type your explanation below:
CB/ Community Health/ Population Health Director (system level)											
	N/A - Person or Organization was not Involved	Position or	Selecting health needs that will be targeted	Selecting the initiatives that will be supported	Determining how to evaluate the impact of initiatives	Providing funding for CB activities	for	Delivering CB initiatives	Evaluating the outcome of CB initiatives	Other (explain)	Other - If you selected "Other (explain)," please type your explanation below:
Senior Executives (CEO, CFO, VP, etc.) (facility level)											
	N/A - Person or Organization was not Involved	Position or	that will be	Selecting the initiatives that will be supported	Determining how to evaluate the impact of initiatives	funding for CB	Allocating budgets for individual initiativves	Delivering CB initiatives	Evaluating the outcome of CB initiatives	Other (explain)	Other - If you selected "Other (explain)," please type your explanation below:
Senior Executives (CEO, CFO, VP, etc.) (system level)											Senior Vice President Government, Regulatory Affairs and Community Health
	N/A - Person or Organization was not Involved	Position or	Selecting health needs that will be targeted	Selecting the initiatives that will be supported	Determining how to evaluate the impact of initiatives	Providing funding for CB activities	Allocating budgets for individual initiativves	Delivering CB initiatives	Evaluating the outcome of CB initiatives	Other (explain)	Other - If you selected "Other (explain)," please type your explanation below:
Board of Directors or Board Committee (facility level)											
	N/A - Person or Organization was not Involved	Position or	that will be	Selecting the initiatives that will be supported	Determining how to evaluate the impact of initiatives	Providing funding for CB activities	Allocating budgets for individual initiativves	Delivering CB initiatives	Evaluating the outcome of CB initiatives	Other (explain)	Other - If you selected "Other (explain)," please type your explanation below:
Board of Directors or Board Committee (system level)											
	N/A - Person or Organization was not Involved	Position or	Selecting health needs that will be targeted	Selecting the initiatives that will be supported	Determining how to evaluate the impact of initiatives	funding for CB	for	Delivering CB initiatives	Evaluating the outcome of CB initiatives	Other (explain)	Other - If you selected "Other (explain)," please type your explanation below:
Clinical Leadership (facility level)											
	N/A - Person or Organization was not Involved	Position or	that will be	Selecting the initiatives that will be supported	Determining how to evaluate the impact of initiatives	funding for CB	for	Delivering CB initiatives	Evaluating the outcome of CB initiatives	Other (explain)	Other - If you selected "Other (explain)," please type your explanation below:
Clinical Leadership (system level)											
	N/A - Person or Organization was not Involved	Position or	that will be	Selecting the initiatives that will be supported	Determining how to evaluate the impact of initiatives	Providing funding for CB activities	for	Delivering CB initiatives	Evaluating the outcome of CB initiatives	Other (explain)	Other - If you selected "Other (explain)," please type your explanation below:
Population Health Staff (facility level)											
	N/A - Person or Organization was not Involved	Position or	be	Selecting the initiatives that will be supported	Determining how to evaluate the impact of initiatives	Providing funding for CB activities	Allocating budgets for individual initiativves	Delivering CB initiatives	Evaluating the outcome of CB initiatives	Other (explain)	Other - If you selected "Other (explain)," please type your explanation below:
Population Health Staff (system level)											
	N/A - Person or Organization was not Involved	Position or	be	Selecting the initiatives that will be supported	Determining how to evaluate the impact of initiatives	funding for CB	for	Delivering CB initiatives	Evaluating the outcome of CB initiatives	Other (explain)	Other - If you selected "Other (explain)," please type your explanation below:
Community Benefit staff (facility level)											

	N/A - Person or Organization was not Involved	N/A - Position or Department does not exist	Selecting health needs that will be targeted	Selecting the initiatives that will be supported	Determining how to evaluate the impact of initiatives	Providing funding for CB activities	Allocating budgets for individual initiativves	Delivering CB initiatives	Evaluating the outcome of CB initiatives	Other (explain)	Other - If you selected "Other (explain)," please type your explanation below:
Community Benefit staff (system level)											
	N/A - Person or Organization was not Involved	N/A - Position or Department does not exist	Selecting health needs that will be targeted	Selecting the initiatives that will be supported	Determining how to evaluate the impact of initiatives	Providing funding for CB activities	Allocating budgets for individual initiativves	Delivering CB initiatives	Evaluating the outcome of CB initiatives	Other (explain)	Other - If you selected "Other (explain)," please type your explanation below:
Physician(s)											
	N/A - Person or Organization was not Involved	N/A - Position or Department does not exist	Selecting health needs that will be targeted	Selecting the initiatives that will be supported	Determining how to evaluate the impact of initiatives	Providing funding for CB activities	Allocating budgets for individual initiativves	Delivering CB initiatives	Evaluating the outcome of CB initiatives	Other (explain)	Other - If you selected "Other (explain)," please type your explanation below:
Nurse(s)											
	N/A - Person or Organization was not Involved	N/A - Position or Department does not exist	Selecting health needs that will be targeted	Selecting the initiatives that will be supported	Determining how to evaluate the impact of initiatives	Providing funding for CB activities	Allocating budgets for individual initiativves	Delivering CB initiatives	Evaluating the outcome of CB initiatives	Other (explain)	Other - If you selected "Other (explain)," please type your explanation below:
Social Workers											
	N/A - Person or Organization was not Involved	N/A - Position or Department does not exist	be	Selecting the initiatives that will be supported	Determining how to evaluate the impact of initiatives	Providing funding for CB activities	Allocating budgets for individual initiativves	Delivering CB initiatives	Evaluating the outcome of CB initiatives	Other (explain)	Other - If you selected "Other (explain)," please type your explanation below:
Community Benefit Task Force											
	N/A - Person or Organization was not Involved	N/A - Position or Department does not exist	that will be	Selecting the initiatives that will be supported	Determining how to evaluate the impact of initiatives	Providing funding for CB activities	Allocating budgets for individual initiativves	Delivering CB initiatives	Evaluating the outcome of CB initiatives	Other (explain)	Other - If you selected "Other (explain)," please type your explanation below:
Hospital Advisory Board											
	N/A - Person or Organization was not Involved	N/A - Position or Department does not exist	Selecting health needs that will be targeted	Selecting the initiatives that will be supported	Determining how to evaluate the impact of initiatives	Providing funding for CB activities	Allocating budgets for individual initiativves	Delivering CB initiatives	Evaluating the outcome of CB initiatives	Other (explain)	Other - If you selected "Other (explain)," please type your explanation below:
Other (specify)											
	N/A - Person or Organization was not Involved	N/A - Position or Department does not exist	Selecting health needs that will be targeted	Selecting the initiatives that will be supported	Determining how to evaluate the impact of initiatives	Providing funding for CB activities	Allocating budgets for individual initiativves	Delivering CB initiatives	Evaluating the outcome of CB initiatives	Other (explain)	Other - If you selected "Other (explain)," please type your explanation below:

Q63. Section III - CB Administration Part 1 - Participants (continued)

Q64. Please use the table below to tell us about the external participants involved in your hospital's community benefit activities during the fiscal year.

				A	ctivities						Click to write Column 2
	N/A - Person or Organization was not involved	health needs that will be	Selecting the initiatives that will be supported	how to evaluate the impact	Providing funding for CB activities	Allocating budgets for individual initiatives	Delivering CB initiatives	Evaluating the outcome of CB initiatives	Other (explain)	(	Other - If you selected "Other (explain)," please type your explanation below:
Other Hospitals Please list the hospitals here:											
	N/A - Person or Organization was not involved	needs that will be	Selecting the initiatives that will be supported	Determining how to evaluate the impact of initiatives	Providing funding for CB activities	Allocating budgets for individual initiatives	Delivering CB initiatives	Evaluating the outcome of CB initiatives	Other (explain)	(	Other - If you selected "Other (explain)," please type your explanation below:
Local Health Department Please list the Local Health Departments here:											

	N/A - Person or Organization was not involved	Selecting health needs that will be targeted	Selecting the initiatives that will be supported	Determining how to evaluate the impact of initiatives	Providing funding for CB activities	Allocating budgets for individual initiatives	Delivering CB initiatives	Evaluating the outcome of CB initiatives	Other (explain)	Other - If you selected "Other (explain)," please type your explanation below:
Local Health Improvement Coalition Please list the LHICs here:										
	N/A - Person or Organization was not involved	Selecting health needs that will be targeted	Selecting the initiatives that will be supported	Determining how to evaluate the impact of initiatives	Providing funding for CB activities	for	Delivering CB initiatives	Evaluating the outcome of CB initiatives	Other (explain)	Other - If you selected "Other (explain)," please type your explanation below:
Maryland Department of Health										
	N/A - Person or Organization was not involved	Selecting health needs that will be targeted	Selecting the initiatives that will be supported	Determining how to evaluate the impact of initiatives	Providing funding for CB activities	for	Delivering CB initiatives	Evaluating the outcome of CB initiatives	Other (explain)	Other - If you selected "Other (explain)," please type your explanation below:
Maryland Department of Human Resources										
	N/A - Person or Organization was not involved	Selecting health needs that will be targeted	Selecting the initiatives that will be supported	Determining how to evaluate the impact of initiatives	Providing funding for CB activities	for	Delivering CB initiatives	Evaluating the outcome of CB initiatives	Other (explain)	Other - If you selected "Other (explain)," please type your explanation below:
Maryland Department of Natural Resources										
	N/A - Person or Organization was not involved	Selecting health needs that will be targeted	Selecting the initiatives that will be supported	Determining how to evaluate the impact of initiatives	Providing funding for CB activities	Allocating budgets for individual initiatives	Delivering CB initiatives	Evaluating the outcome of CB initiatives	Other (explain)	Other - If you selected "Other (explain)," please type your explanation below:
Maryland Department of the Environment										
	N/A - Person or Organization was not involved	Selecting health needs that will be targeted	Selecting the initiatives that will be supported	Determining how to evaluate the impact of initiatives	Providing funding for CB activities	for	Delivering CB initiatives	Evaluating the outcome of CB initiatives	Other (explain)	Other - If you selected "Other (explain)," please type your explanation below:
Maryland Department of Transportation										
	N/A - Person or Organization was not involved	nealth needs that will be	Selecting the initiatives that will be supported	Determining how to evaluate the impact of initiatives	Providing funding for CB activities	Allocating budgets for individual initiatives	Delivering CB initiatives	Evaluating the outcome of CB initiatives	Other (explain)	Other - If you selected "Other (explain)," please type your explanation below:
Maryland Department of Education										
	N/A - Person or Organization was not involved	health needs that will be	Selecting the initiatives that will be supported	Determining how to evaluate the impact of initiatives	Providing funding for CB activities	for	Delivering CB initiatives	Evaluating the outcome of CB initiatives	Other (explain)	Other - If you selected "Other (explain)," please type your explanation below:
Area Agency on Aging Please list the agencies here:										
	N/A - Person or Organization was not involved	Selecting health needs that will be targeted	Selecting the initiatives that will be supported	Determining how to evaluate the impact of initiatives	Providing funding for CB activities	for	Delivering CB initiatives	Evaluating the outcome of CB initiatives	Other (explain)	Other - If you selected "Other (explain)," please type your explanation below:
Local Govt. Organizations Please list the organizations here:										
	N/A - Person or Organization was not involved	Selecting health needs that will be targeted	Selecting the initiatives that will be supported	Determining how to evaluate the impact of initiatives	Providing funding for CB activities	for	Delivering CB initiatives	Evaluating the outcome of CB initiatives	Other (explain)	Other - If you selected "Other (explain)," please type your explanation below:
Faith-Based Organizations										
	N/A - Person or Organization was not involved	health needs that will be	Selecting the initiatives that will be supported	Determining how to evaluate the impact of initiatives	Providing funding for CB activities	for	Delivering CB initiatives	Evaluating the outcome of CB initiatives	Other (explain)	Other - If you selected "Other (explain)," please type your explanation below:
School - K-12 Please list the schools here:										

	N/A - Person or Organization was not involved	health needs that will be	Selecting the initiatives that will be supported	Determining how to evaluate the impact of initiatives	Providing funding for CB activities	Allocating budgets for individual initiatives	Delivering CB initiatives	Evaluating the outcome of CB initiatives	Other (explain)	Other - If you selected "Other (explain)," please type your explanation below:
School - Colleges and/or Universities Please list the schools here:										
	N/A - Person or Organization was not involved	Selecting health needs that will be targeted	Selecting the initiatives that will be supported	Determining how to evaluate the impact of initiatives	Providing funding for CB activities	Allocating budgets for individual initiatives	Delivering CB initiatives	Evaluating the outcome of CB initiatives	Other (explain)	Other - If you selected "Other (explain)," please type your explanation below:
School of Public Health Please list the schools here:										
	N/A - Person or Organization was not involved	nealth needs that will be	Selecting the initiatives that will be supported	Determining how to evaluate the impact of initiatives	Providing funding for CB activities	Allocating budgets for individual initiatives	Delivering CB initiatives	Evaluating the outcome of CB initiatives	Other (explain)	Other - If you selected "Other (explain)," please type your explanation below:
School - Medical School Please list the schools here:										
	N/A - Person or Organization was not involved	Selecting health needs that will be targeted	Selecting the initiatives that will be supported	Determining how to evaluate the impact of initiatives	Providing funding for CB activities	Allocating budgets for individual initiatives	Delivering CB initiatives	Evaluating the outcome of CB initiatives	Other (explain)	Other - If you selected "Other (explain)," please type your explanation below:
School - Nursing School Please list the schools here:										
	N/A - Person or Organization was not involved	Selecting health needs that will be targeted	Selecting the initiatives that will be supported	Determining how to evaluate the impact of initiatives	Providing funding for CB activities	Allocating budgets for individual initiatives	Delivering CB initiatives	Evaluating the outcome of CB initiatives	Other (explain)	Other - If you selected "Other (explain)," please type your explanation below:
School - Dental School Please list the schools here:										
	N/A - Person or Organization was not involved	Selecting health needs that will be targeted	Selecting the initiatives that will be supported	Determining how to evaluate the impact of initiatives	Providing funding for CB activities	Allocating budgets for individual initiatives	Delivering CB initiatives	Evaluating the outcome of CB initiatives	Other (explain)	Other - If you selected "Other (explain)," please type your explanation below:
School - Pharmacy School Please list the schools here:										
	N/A - Person or Organization was not involved	health needs that will be	Selecting the initiatives that will be supported	Determining how to evaluate the impact of initiatives	Providing funding for CB activities	Allocating budgets for individual initiatives	Delivering CB initiatives	Evaluating the outcome of CB initiatives	Other (explain)	Other - If you selected "Other (explain)," please type your explanation below:
Behavioral Health Organizations Please list the organizations here:										
	N/A - Person or Organization was not involved	health needs that will be	Selecting the initiatives that will be supported	Determining how to evaluate the impact of initiatives	Providing funding for CB activities	Allocating budgets for individual initiatives	Delivering CB initiatives	Evaluating the outcome of CB initiatives	Other (explain)	Other - If you selected "Other (explain)," please type your explanation below:
Social Service Organizations Please list the organizations here:										
	N/A - Person or Organization was not involved	Selecting health needs that will be targeted	Selecting the initiatives that will be supported	Determining how to evaluate the impact of initiatives	Providing funding for CB activities	for	Delivering CB initiatives	Evaluating the outcome of CB initiatives	Other (explain)	Other - If you selected "Other (explain)," please type your explanation below:
Post-Acute Care Facilities please list the facilities here:										
	N/A - Person or Organization was not involved	Selecting health needs that will be targeted	Selecting the initiatives that will be supported	Determining how to evaluate the impact of initiatives	Providing funding for CB activities	Allocating budgets for individual initiatives	Delivering CB initiatives	Evaluating the outcome of CB initiatives	Other (explain)	Other - If you selected "Other (explain)," please type your explanation below:
Community/Neighborhood Organizations Please list the organizations here:										
	N/A - Person or Organization was not involved	nealtn needs that will be	Selecting the initiatives that will be supported	Determining how to evaluate the impact of initiatives	Providing funding for CB activities	Allocating budgets for individual initiatives	Delivering CB initiatives	Evaluating the outcome of CB initiatives	Other (explain)	Other - If you selected "Other (explain)," please type your explanation below:
Consumer/Public Advocacy Organizations Please list the organizations here:										

	N/A - Person or Organization was not involved	health needs that will be	Selecting the initiatives that will be supported	Determining how to evaluate the impact of initiatives	Providing funding for CB activities	for	Delivering CB initiatives	Evaluating the outcome of CB initiatives	Other (explain)	Other - If you selected "Other (explain)," please type your explanation below:
Other If any other people or organizations were involved, please list them here:										
	N/A - Person or Organization was not involved	health needs that will be	Selecting the initiatives that will be supported	Determining how to evaluate the impact of initiatives	Providing funding for CB activities	for	Delivering CB initiatives	Evaluating the outcome of CB initiatives	Other (explain)	Other - If you selected "Other (explain)," please type your explanation below:

Q65. Section III - CB Administration Part 2 - Process & Governance

Q66. Does your hospital conduct an internal audit of the annual community benefit financial spreadsheet? Select all that apply.

Yes, by the hospital's staff
Yes, by the hospital system's staff
Yes, by a third-party auditor
No

Q67. Does your hospital conduct an internal audit of the community benefit narrative?

Yes
No

Q68. Please describe the community benefit narrative review process.

Community Benefits Narrative Review process: CFO, Erik Boas: Oversees all HSCRC and 990 Reporting; internally audits Community Benefit reports; Allocates resources for CB operations. The CFO reviews the report (narrative and spreadsheet) and presents the final report to the Finance Committee of the Board of Directors for approval. The Finance Committee of the Board conducts the review and approval of the report and a summary of key points are presented to the full Board. Vice President, Planning, Clive Savoy: Administers CB reporting operations including plan implementation, collaborates with strategic community partners; Oversees data collection and reporting; provides management for LHIC; Complies reports Decision Support Analysts (2) Jermaine Page, Senior Manager, Jim Clague: Inputs financial data into CB data collection tool for reporting; assists with internal auditing Revenue Integrity Analyst, Ruth Case: Inputs salary data into CB data collection tool. Community Outreach Specialist, Amy Zimmerman: Implements community benefit qualifying activities and community outreach programs; collaborates with strategic community partners; Trains departmental CB reporters and manages data collection tool; provides management for LHIC Epidemiologist, Amber Stam, MPH: Provides data and reporting for CB planning; monitors and reports outcomes of CB Strategic Plan, Reports SHIP data to CCDOH

Q69. Does the hospital's board review and approve the annual community benefit financial spreadsheet?

Yes
 No

(373). Please explain:

Pina que effore avais not atigatapent la fine recepcionent.

Q71. Does the hospital's board review and approve the annual community benefit narrative report?

Yes

Q72, Please explain:

This paratice are not support to be respondent.

Q73. Does your hospital include community benefit planning and investments in its internal strategic plan?



Q74. Please deactive how community benefit planning and investments are included in your hospital's internal strategic plan.

Pina question ana sul algulapacito line respondent.

(375, (Optional) If available, please provide a link to your hospital's strategic plan.

This paratice was not deployed to be respondent.

Q76. (Optional) Is there any other information about your hospital's community benefit administration and external collaboration that you would like to provide?

Q77. (Optional) Please attach any files containing information regarding your hospital's community benefit administration and external collaboration.

Q78. Based on the implementation strategy developed through the CHNA process, please describe three ongoing, multi-year programs and initiatives undertaken by your hospital to address community health needs during the fiscal year.

Q79. Section IV - CB Initiatives Part 1 - Initiative 1

Q80. Name of initiative.

Charles County Mobile Integrated Healthcare

Q81. Does this initiative address a need identified in your CHNA?

Yes
 No

Q82. Select the CHNA need(s) that apply.

Access to Health Services: Health Insurance
Access to Health Services: Practicing PCPs
Access to Health Services: Regular PCP Visits
Access to Health Services: ED Wait Times
Adolescent Health
Arthritis, Osteoporosis, and Chronic Back Conditions
Blood Disorders and Blood Safety
Cancer
Chronic Kidney Disease
Community Unity
Dementias, Including Alzheimer's Disease
Diabetes
Disability and Health
Educational and Community-Based Programs
Emergency Preparedness
Environmental Health
Family Planning
Food Safety
Genomics
Global Health
Health Communication and Health Information Technology
Health-Related Quality of Life and Well-Being
Hearing and Other Sensory or Communication Disorders

Maternal and Infant Health Mental Health and Mental Disorders Nutrition and Weight Status Older Adults Oral Health Physical Activity Preparedness Respiratory Diseases Sexually Transmitted Diseases Sleep Health Social Determinants of Health Substance Abuse Telehealth Tobacco Use Violence Prevention Vision Wound Care Other. Please specify.

Heart Disease and Stroke

Injury Prevention

Immunization and Infectious Diseases

Lesbian, Gay, Bisexual, and Transgender Health

ΠHIV

Q83. When did this initiative begin?

August 28, 2017

Q84. Does this initiative have an anticipated end date?

C The initiative will end on a specific end date. Please specify the date.

C The initiative will end when a community or population health measure reaches a target value. Please describe.

0	The initiative will end when a clinical measure in the hospital re	eaches a target value. Please describe.
0	The initiative will end when external grant money to support the	e initiative runs out. Please explain.
•	The initiative will end when a contract or agreement with a part The Memorandum of Understanding between the University	iner expires. Please explain.
	of Maryland Charles Regional Medical Center, the Charles County Department of Health, and the Charles County Department of Health, and the Charles County Department of Emergency Services will end on April 30, 2020. However, it is anticipated that the program will continue even once grant funding has been exhausted due to its success in the community.	
0	Other. Please explain.	

Q85. Enter the number of people in the population that this initiative targets.

105

Q86. Describe the characteristics of the target population.

An analysis of ED utilization was conducted in December 2015 using the time frame January 1-November 30, 2015. The criteria for inclusion were any patient with 20 or more visits to the emergency department during the specified time period. The data was queried by the transition nurse case manager using the HSCRC database. From January 1, 2015 through November 30, 2015, a total of 20 patients made at least 20 visits or more to the University of Maryland Charles Regional Medical Center Emergency Department. They accounted for a total of 643 visits. That is an average of 32 visits per patient. Visits counts ranged from 20 visits to 124 visits per patient in the 11 month time frame. The majority of the patients had either Medicai (55%) or Medicare (35%) as their primary health insurance. The average number of visits among patients with Medicaid was 25 visits per patient. The average number of visits among patients with Medicare was 82 visits per patient. Usit visicharged to be reading their conditions in the primary care and home setting could lead to a reduction in hospital visits and a needed reduction in the 30-day readmissions rate to avoid penalties. Most of the high utilizers were discharged to their homes for self care after they have been treated in the acute hospital setting. The most commonly reported reasons for their visits included pain, shortness of breath/trouble breathing, chest pain, and behavioral health conditions. These patients could greatly benefit from community resources to help them self manage their disease processes and how changes to the home can improve their health.

Q87. How many people did this initiative reach during the fiscal year?

71

Q88. What category(ies) of intervention best fits this initiative? Select all that apply.

Chronic condition-based intervention: treatment intervention

Chronic condition-based intervention: prevention intervention

Acute condition-based intervention: treatment intervention

- Acute condition-based intervention: prevention intervention
- Condition-agnostic treatment intervention
- Social determinants of health intervention

Community engagement intervention

Cher. Please specify

Q89. Did you work with other individuals, groups, or organizations to deliver this initiative?

Yes. Please describe who was involved in this initiative.

		0
		h
		n
		W
		h
		d
		n
		s
		d
		a
		n
Surveys of participants	Customer	
	satisfaction surveys	
	are completed at	
	discharge from	
	program	
Biophysical health indic	ators Blood prossure	
	readings, weight,	
	blood glucose logs	
	biood gideose logs	
Assessment of environm	nental change	
Impact on policy change	3	

isits, number of environmental scans, number of phone calls/emails to patients, number of phone calls/emails to outside resources, number of referrals to community services, number of referrals to primary care, number of referrals to specialists, number of people given lealth education, umber of people ith contact 48 iours after lischarge or referral umber of uccessful charges, numbe f discharges due to on-compliance

agencies, number of patient encounters Other process/implementation measures (e.g. number of items distributed) Number of home

Q92. Based on what kind of evidence is the success or effectiveness of this initiative evaluated? Explain all that apply.

participants referred from hospital, Number of participants referred from EMS number of participants referred from community

Enrollment: • Must be: • 18 years of age, or older (and) • Charles County resident (and) • 1 or more chronic health condition \*ALL 3 MUST APPLY\* Criteria for Hospital and Emergency Medical Services Inclusion: • 6 or more visits to the ED in 3 months or LACE score greater than 12 • 6 or more calls to EMS in 3 months Criteria for Primary Care Clinic Inclusion: Must display one or mor • 2 missed appointments/no-show's to scheduled appointments (and/or) • Have not followed up with recommended specialists/agencies pertaining to health needs (and/or) • Poor medication • 2 missed appointments/no-show's to scheduled appointments (and/or) • Have not followed up with recommended specialist/agencies pertaining to health needs (and/or) • Poor medication adherence Initial Visits: • Medical history review + Individual concerns regarding health conditions • Social and Emotional Health Questionnaire • Physical Assessment • Vital signs = Respiratory/Neuro/Integrumentary/GI/GU Cardiovascular/Musculoskeletal/Pain Assessments • Immunization history review + Assessment of ADL s • Medication reconciliation - Ability to safely dispose of unused/unwanted medications • Carbon copied lists for convenience • Thorough Home Safety Assessments • Mibily to address safety needs with little to no cost to patient I = Smoke detectors · Carbon Monoxide detectors · To-Do' lists for patients · Recognize needs for ID discussions where applicable - File of Life · Personalized binders with accessible educational materials/references for clients health conditions • Zone Sheets; BP, FSBS, weight charts Follow-up after Initial Visit · Make contact with appropriate resources • Maryland Access offices regarding needs of patient - Refill requests, referrals, requests, etc. • Insurance companies • Coverage specifications - Case Manager access • Schedule for home safety modifications when applicable Discharge Process • First month · • Mill is 'hands-on', doing tasks for cients/family and informing them before and after tasks are completed (.e- appointiment scheduling, etc.) • Second month · Clients/family are dicoursed to the Thiratow in completing necessary tasks to manage health restrict life infamily and informing them before and after tasks are completed (.e- appointiment scheduling, etc.) • Genormatic • MIH monitors ability of client/family are necessful. or remains non-compliant

Q91. Please describe how the initiative is delivered.

Count of participants/encounters Number of

Reduce Emergency Department (ED) utilization and Emergency Medical Services (EMS) transports among high utilizers by linking them with care coordination and community health services

Q90. Please describe the primary objective of the initiative

Inc. a charitable clinic in the county.

O No.

discharge paperwork, evaluates compliance with discharge instructions, completes a medication evaluation/reconciliation, conducts an environmental scan of the home for safety issues, and provides health educatior and chronic disease self management information when appropriate. After the initial visit, the community health worker provides the high touch needed to keep the patients engaging in this program and out of the emergency department.

Additionally, grant funding for this project has been secured by the Charles County Department of Health. Another source of referral to MIH includes Health Partners

discharge paperwork, evaluates compliance with discharge

project to address the health/social determinants leading to repeated use of emergent care. The Mobile Integrated Healthcare (MIH) Team includes a paramedic employed by Emergency Services and a registered nurse and community health worker, employed by the health department. The MIH team is housed at the Charles County Department of Health. During the initial visit, the MIH team assesses the patient's vital signs, reviews

Maryland Charles Regional Medical Center, and the Charle County Department of Emergency Services, collectively implement the Charles County Mobile Integrated Healthcar

The Charles County Department of Health, the University of

Effects on healthcare utilization or cost Changes in ED utilization, Changes in inpatient admissions, changes in 30 day readmissions, changes in EMS utilization, cost savings due to reductions in ED, inpatient, 30 day admissions, and EMS utilization.

Other

Q93. Please describe the outcome(s) of the initiative.

Referrals: July '17 Aug. '17 Sept. '17 Oct. '17 Period #1 1a) EMS 0 0 0 0 0 1b) UMCRMC 0 2 8 12 22 1c) Health Dept. 0 0 0 0 0 1d) Other, specify 0 0 0 0 0 1e) Total: 0 2 8 12 22 Support delivered by: 2a) Home Visits 0 1 11 18 30 2b) Public Locations 0 0 1 6 7 2c) Phone/Email (to patient) 0 4 28 63 95 2d) Phone/Email (outside resources) 0 1 13 38 52 2e) Total: 0 6 53 125 184 Linking participants to outside resources: 3a) 48h post hospital d/c contact 0 2 8 12 22 3b) Home Environment Scans 0 1 6 10 17 3c) Health Education 0 2 8 12 22 3d) Primary Care (new/old) 0 1 1 2 3e) Social/Comm. Svc (new/old) 0 1 1 5 10 3f) Specially Care (new/old) 0 4 4 8 16 3g) Total: 0 10 32 53 95 Reducing Hospital/EMS utilization (program participants): 4a) # of EMS (calls 4 4b) # of ED visits 30 4c) # of hospital admissions 5 4d) # of 30 day readmissions 1 4e) Total: '0 A Berraris: May '18 June '18 July' 18 Ja (EMS 2 0 1 1b) Emergency Dept. 5 1 4 1c) Health Dept. 0 0 0 1d) Other, specify 0 0 0 1e) Total: '1 5 Support delivered by: 2a) Home Visits 11 7 15 2b) Public Locations 27 31 32 2c) Phone/Email (patient) 82 84 100 2d) Phone/Email (to resources) 69 37 63 2e) Total: '18 195 210 Linking/re-establishing participants to outside resources: 3a) 48h post referral contact 7 1 5 3b) Home Environment Scans 7 2 4 3c) Health Education (2 1 0 2s) Social Services 5 1 7 3) Specially Care 2 3 0 3g) Total: '22 10 26 Reducing Hospital/EMS utilization (program participants): '4 a) # of EMS calls 12 1 0 134 b) # of ED visits 31 NA NA 4c) # of social Services 5 1 7 3) Specially Care 2 3 0 3g) Total: '27 10 2R Reducing Hospital/EMS utilization (program participants): -4 a) # of EMS calls 12 1 0 134 b) # of EMS calls 12 1 0 34 b) # of 30 day readmissions 0 NA A 4e) Total: '27 NA NA Ac) Bat not yet available for these time periods. Looking at 3 month pre and post MIH data for the first 50 participants: \* ED utilization dropped 50% in Propeed 57% from a total of 37 inpatient admissions 3 months prior to MIH to 16 inpattent admissions 4 mA Ac) # 6%. \* There

Q94. Please describe how the outcome(s) of the initiative addresses community health needs.

The outcomes of this initiative directly impact the Access to Care priority and its focus on unnecessary hospital utilization by addressing social determinants of health.

Q95. What was the total cost to the hospital of this initiative in FY 2018? Please list hospital funds and grant funds separately.

The University of Maryland Charles Regional Medical Center contributed \$50,000 to this initiative in Fiscal Year 2018.

Q96. (Optional) Supplemental information for this initiative.

Q97. Section IV - CB Initiatives Part 2 - Initiative 2

Q98. Name of initiative.

Living Well: Chronic Disease Self Management Program

Q99. Does this initiative address a need identified in your CHNA?

Yes
No

Q100. Select the CHNA need(s) that apply.

Access to Health Services: Health Insurance	Heart Disease and Stroke
Access to Health Services: Practicing PCPs	HIV
Access to Health Services: Regular PCP Visits	Immunization and Infectious Diseases
Access to Health Services: ED Wait Times	Injury Prevention
Adolescent Health	Lesbian, Gay, Bisexual, and Transgender Health
Arthritis, Osteoporosis, and Chronic Back Conditions	Maternal and Infant Health
Blood Disorders and Blood Safety	Mental Health and Mental Disorders
Cancer	Nutrition and Weight Status
Chronic Kidney Disease	Older Adults
_	
Community Unity	Oral Health
Community Unity	_Oral Health
Dementias, Including Alzheimer's Disease	Physical Activity
☐ Dementias, Including Alzheimer's Disease ✓ Diabetes	Physical Activity

Emergency Preparedness	Sleep Health
Environmental Health	Social Determinants of Health
Family Planning	Substance Abuse
Food Safety	Telehealth
Genomics	Tobacco Use
Global Health	Violence Prevention
Health Communication and Health Information Technology	Vision
Health-Related Quality of Life and Well-Being	Wound Care
Hearing and Other Sensory or Communication Disorders	Other. Please specify.

Q101. When did this initiative begin?

January 2016

Q102. Does this initiative have an anticipated end date?

C The initiative will end on a specific end date. Please specify the date.

C The initiative will end when a community or population health measure reaches a target value. Please describe.



C The initiative will end when a clinical measure in the hospital reaches a target value. Please describe.

C The initiative will end when external grant money to support the initiative runs out. Please explain.

C The initiative will end when a contract or agreement with a partner expires. Please explain.



Other. Please explain. No, this initiative will

continue to be implemented in the community due to the commitment by the University of Maryland Charles Regional Medical Center and its community partners.

Q103. Enter the number of people in the population that this initiative targets.

Approximately 35% of the county population has either hypertension or diabetes. They are our target population for this initiative. Target population: 54641

Q104. Describe the characteristics of the target population.

Heart disease is the leading cause of death for Charles County residents. Heart disease accounts for approximately 1/4 of the county deaths each year (2015 Maryland Vital Statistics Report). The 2014 rate of ED visits for hypertension per 100,000 population is higher in blacks (349.2) than whites (109.0). This is a priority measure with the Maryland State Health Improvement Process. The 2013-2015 death rate for people in Charles County with diabetes mellitus 25.3 per 100,000 people. This is highest among the other SoMD counties and higher than the state average of 19.0 per 100,000. (2015 MD Vital Statistics Report). Approximately 13.3% of CC adults report having diabetes (2014 MD BRFSS). Emergency Department visit rates due to diabetes show a disparity among Charles County African Americans: 201.9 per 100,000 for African Americans and 71.5 for Whites. The same is true for Maryland African Americans. Therefore, this priority has been established by the Maryland State Health Improvement Process.

Q105. How many people did this initiative reach during the fiscal year?

39

Q106. What category(ies) of intervention best fits this initiative? Select all that apply.

Chronic condition-based intervention: treatment intervention

Chronic condition-based intervention: prevention intervention

Acute condition-based intervention: treatment intervention

Acute condition-based intervention: prevention intervention

- Condition-agnostic treatment intervention
- Social determinants of health intervention
- Community engagement intervention
- Other. Please specify.

Q107. Did you work with other individuals, groups, or organizations to deliver this initiative?

Yes. Please describe who was involved in this initiative. Yes, this project is implemented with the Charles County Department of Health, the Charles County Parks and Recreation Division, the Charles County Office on Aging, and Health Partners Inc.

O No

Q108. Please describe the primary objective of the initiative.

Increase evidence based chronic disease self management by hospitals and primary care providers. Link health care-based efforts to increase participation in community prevention activities

Q109. Please describe how the initiative is delivered.

Living Well is a chronic disease self management program developed by Stanford University. It is a 6-week program for people with chronic conditions and the people who love them. Participants make weekly action plans, share experiences, and help each other solve problems they encounter in creating and carrying out their self-management program. Throughout the program, participants will learn: Techniques to deal with problems such as frustration, fatigue, pain and isolation, Appropriate exercise for maintaining and improving strength, flexibility, and endurance Appropriate use of medications Communicating effectively with family, friends, and health professionals Nutrition Decision making How to evaluate new treatments

Q110. Based on what kind of evidence is the success or effectiveness of this initiative evaluated? Explain all that apply.

Count of participants/en	Accounters Number of participants who successfully completed the course (4 or more out of 6 classes attended)	
Other process/implement	ntation measures (e.g. number of items distributed	<ol> <li>Race, ethnicity, gender, chronic conditions</li> </ol>
Surveys of participants	Participant pre and post evaluations with satisfaction questions and self confidence questions	
Biophysical health indic	ators	
Assessment of environm	nental change	
Impact on policy change	e	
Effects on healthcare ut	tilization or cost	
Assessment of workford	ce development	
Other		

Q111. Please describe the outcome(s) of the initiative.

Charles County Number of workshops: 4 Average participants per workshop: 9.8 Number of participants: 39 Participants with attendance data: 39 Completers: 28 of 39 (72%) Number who are caregivers: 10 of 35 (29%) Age Count Percent 0.43 39% 44.49 2 6% 50-54 3 9% 55-59 2 5% 00-64 3 9% 65-69 4 11% 70-74 13 37% 75-79 3 9% 00-84 1 3% 00+1 3% Unknown 4 Can Manage Condition Count Percent 11% 11% 8 1 14% 9 114% Unknown 3 22 caregiver Count Percent 10 5 71% ves 10 29% Unknown 4 Chronic Condition Count Percent 11% 51% 8 1 14% 9 114% Unknown 3 22 caregiver Count Percent 10 5 71% ves 10 29% Unknown 4 Chronic Condition 30% Depression or Mental Illness 11 33% Chronic Pain 9 27% Lung Disease 8 24% Osteoporosis 8 24% Heart Disease 4 12% Cancer 3 9% Kidney Disease 2 6% Stroke 2 6% Other 9 27% Unknown 2 Completers Count Percent Limited Phy/Mer/Emotial 11 28% Diff. walking or climbing stairs 10 26% Diff. concentrating, remembering, making decisions 9 23% Diff. running errands 6 15% Hearing impaired 5 13% Diff. dressing or bathing 5 13% Visually impaired 3 8% Education Count Percent Completed High School 10 36% Some College 10 36% Completer Count Percent Multiple 27 25% Non 12 8% Diff. walking or climbing stairs 10 26% Diff. concentrating, remembering, making decisions 9 23% Diff. running errands 6 15% Hearing impaired 5 14% Unknown 1 Ethnicity/Race Count Percent White/Zucasain 19 53% Black or African American 17 47% American Indian or AK Native 2 6% Unknown 3 Gender Count Percent Medicare 2 80% Male 7 20% Unknown 4 Health Count Percent No 31 100% Nepter leaders made me feel welcome and a part of the group Count Percent 18 crouply Agree (1) 14 95% Agree (2) 15% Average Value 1.1 The peer leaders were prepared when they caregive Value 1.3 The book that we used for the workshop was remy peating the workshop count Percent Strongly Agree (1) 14 74% Agree (2) 5 26% Average Value 1.3 The book that we used for the workshop was ent percent Strongly Agree (1) 14 74% Agree (2) 15% Average Value 1.1 Have more self-confidence in my ability to m

Those with the tools to self manage their own chronic conditions are less likely to have emergent situations that lead to visits to the emergency department or lead to inpatient admissions. Since our long term objectives are to reduce ED visit rates for hypertension, diabetes, mental health, and substance use, programs to manage their own health are critical.

Q113. What was the total cost to the hospital of this initiative in FY 2018? Please list hospital funds and grant funds separately.

Q114. (Optional) Supplemental information for this initiative.

Q115. Section IV - CB Initiatives Part 3 - Initiative 3

Q116. Name of initiative.

Charles County Efforts to Reduce the Incidence and Mortality of Cancer

Q117. Does this initiative address a need identified in your CHNA?

YesNo

Q118. Select the CHNA need(s) that apply.

Access to Health Services: Health Insurance	Heart Disease and Stroke
Access to Health Services: Practicing PCPs	HIV
Access to Health Services: Regular PCP Visits	Immunization and Infectious Diseases
Access to Health Services: ED Wait Times	Injury Prevention
Adolescent Health	Lesbian, Gay, Bisexual, and Transgender Health
Arthritis, Osteoporosis, and Chronic Back Conditions	Maternal and Infant Health
Blood Disorders and Blood Safety	Mental Health and Mental Disorders
Cancer	Nutrition and Weight Status
Chronic Kidney Disease	Older Adults
Community Unity	Oral Health
Dementias, Including Alzheimer's Disease	Physical Activity
Diabetes	Preparedness
Disability and Health	Respiratory Diseases
Educational and Community-Based Programs	Sexually Transmitted Diseases
Emergency Preparedness	Sleep Health
Environmental Health	Social Determinants of Health
Family Planning	Substance Abuse
Food Safety	Telehealth
Genomics	Tobacco Use
Global Health	Violence Prevention
Health Communication and Health Information Technology	Vision
Health-Related Quality of Life and Well-Being	Wound Care
Hearing and Other Sensory or Communication Disorders	Other. Please specify.

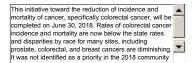
Q119. When did this initiative begin?

7/1/2015


Q120. Does this initiative have an anticipated end date?

⑦ The initiative will end on a specific end date. Please specify the date.

€ The initiative will end when a community or population health measure reaches a target value. Please describe.



C The initiative will end when a clinical measure in the hospital reaches a target value. Please describe.



C The initiative will end when a contract or agreement with a partner expires. Please explain.



Q121. Enter the number of people in the population that this initiative targets.

Because our focus is on the prevention of the disease and not just the treatment and survival after disease onset, we choose to target the whole county. The 2015 Charles County population was 156,118.

#### Q122. Describe the characteristics of the target population.

Cancer is the leading cause of death in Charles County. In 2015, a total of 222 deaths occurred in Charles County from cancer, representing 22% of the total county deaths. Source: 2015 Maryland Vital Statistics Report Charles County had a 2010-14 Colon and Rectal Cancer incidence rate of 35.9 per 100,000. This was slightly lower than the Maryland state average rate of 36.7. Incidence rates were higher for Charles County men than Charles County women (38.2 vs. 34.0). Charles County Whites had a similar colon and rectal cancer incidence rate to Charles County African Americans (37.5 vs. 30.9). Source: 2017 CRF Cancer Report The 2010-2014 Charles County (colon and rectal cancer mortality rate 17.2 per 100,000 is higher than the Maryland state average rate of 14.5 and the other Southern Maryland counties (15.6 for Calvert and 13.0 for St Mary's County). Charles County males were more likely to die from colon and rectal cancer than Charles County females (19.7 vs. 15.3). 2010-2014 Charles County colon and rectal cancer mortality rates for African Americans were higher than the rates for Charles County Whites (24.2 vs. 14.3).

Q123. How many people did this initiative reach during the fiscal year?

1,430

Q124. What category(ies) of intervention best fits this initiative? Select all that apply.

Chronic condition-based intervention: treatment intervention

- Chronic condition-based intervention: prevention intervention
- Acute condition-based intervention: treatment intervention
- Acute condition-based intervention: prevention intervention
- Condition-agnostic treatment intervention
- Social determinants of health intervention
- Community engagement intervention

Other. Please specify.

Q125. Did you work with other individuals, groups, or organizations to deliver this initiative?

Yes. Please describe who was involved in this initiative.


Charles County Department of Health, American Cancer Society, the Partnerships for a Healthier Charles County, Sisters at Heart, Health Partners Inc. all played an active role in the implementation of this initiative.

O No.

Q127. Please describe how the initiative is delivered.

Community Outreach and Education: Education at the Charles County Fair The Cancer Team used the Charles County Fair Friday as the location for a colorectal cancer education and awareness event. The Charles County Department of Health brought the inflatable colon (funded by UM Charles Regional Medical Center in 2014) and set up in the center of the fairgrounds. People had the importance of colon and rectal nealth with Cancer Team members about colon and rectal health and colonoscopies for screening. The team also designed and printed out signs on the importance of colon and rectal nealth with Cancer Team members about colon and rectal health and colonoscopies for screening. The team also designed and printed out signs on the importance of colon and rectal cancer screening. Team members about colon and rectal health end colonoscopies for screening. The team also designed and printed out signs on the bimportance of colon and rectal cancer screening. Team members about colon and rectal health scales of Maryland Charles Regional Medical Center plays an active role in the Charles County Relay for Life begins. Health education is available at the event. Breast Cancer Luncheon The University of Maryland Charles Regional Medical Center in collaboration with the Sisters at Heart hosts an Annual Breast Cancer Luncheon in October. This event educates the community on breast cancer and the innovations and treatments currently available in the community. Let Establishing Partnerships through Community-Clinical Linkages to Increase Corening The Charles County Department of Health was awared a grant to call health system to colorectal cancer screening. The goal of the program was to increase colorectal cancer referral and screening rates among the practice. The LHIC Chronic Disease and Cancer Team provided planning and support for the provide. It was established that the CRX screening rate at the practice was 7%. The practice was given models to use when educating their patients no colorectal cancer and the need for screening.

Q128. Based on what kind of evidence is the success or effectiveness of this initiative evaluated? Explain all that apply.



Colorectal cancer
screening rate,
Colorectal cancer
referral rate at
health system,
number of people
assisted by patient
navigator, number of
people educated on
importance of CRC
screening, number
of educational
materials distributed,
number of phone
calls made to
patients, number of
follow ups to
patients, number of
reminders to
patients about
screening

Surveys of participants
Biophysical health indicators
Assessment of environmental change
Impact on policy change
Effects on healthcare utilization or cost
Assessment of workforce development
Other

Q129. Please describe the outcome(s) of the initiative.

Community Education and Outreach: A total of 1000 encounters occurred at the Charles County Fair. People were able to walk through the inflatable colon and learn about polyps and how they can be removed and thereby remove the risk of colon cancer. The Relay for Life event raises awareness of cancer incidence and mortality. It is a hopeful event to rally a community around action and research to end cancer. A total of 200 participated in this event. The Annual Breast Cancer Luncheon had 230 in attendance. A panel discussion was lead, and participants were educated on the newest techniques for diagnosis and treatment of breast cancer. Collaboration with Health Systems to Increase Colorectal Cancer Screening Number of patients assisted by the patient navigator: 6 Number of educational sessions: 6 Number of phone calls made: 10 Number of referrals made: 26 Number of appointments scheduled: 0 Number of reminders provided: 3 Number of follow-up calls made: 2 Number of patients who were assisted by the patient navigator who successfully completed their CRC screening: 2 Number of educational materials disseminated: 240 Colorectal cancer referral rate: 6.7% Colorectal cancer screening rate: 23%

Q130. Please describe how the outcome(s) of the initiative addresses community health needs.

When people are educated on the importance of early screening, detection, and treatment, there is an improved chance of cancer survival. Charles County has seen decreases in colorectal cancer mortality due to programs that educate on preventive screenings and increase screening and referral rates.

Q131. What was the total cost to the hospital of this initiative in FY 2018? Please list hospital funds and grant funds separately.

Total cost of hospital initiative in FY 2018- \$ 9,096.00

Q132. (Optional) Supplemental information for this initiative.

Q135. (Optional) If you wish, you may upload a document describing your community benefit initiatives in more detail, or provide descriptions of additional initiatives your hospital undertook during the fiscal year. These need not be multi-year, ongoing initiatives.

Q136. Were all the needs identified in your CHNA addressed by an initiative of your hospital?

Yes
 No

Q127, Please check all of the needs that were NOT addressed by your community benefit initiatives.

This parallel are not signifyed to be respondent.

Q138. How do the hospital's community benefit operations/activities align with the State Health Improvement Process (SHIP)? The State Health Improvement Process (SHIP) seeks to provide a framework for accountability, local action, and public engagement to advance the health of Maryland residents. The SHIP measures represent what it means for Maryland to be healthy. Website: http://ship.md.networkofcare.org/ph/index.aspx. To the extent applicable, please explain how the hospital's community benefit activities align with the goal in each selected measure.

....

. .

Enter details in the text box next to any SHIP goals that apply.

Reduce infant mortality	Participation on the county's tetal and infant mortality review team, support for the march of Dimes efforts including the march for Babies
Reduce rate of sudden unexpected infant deaths (SUIDs)	Safe sleeping campaigns with the fetal and infant mortality review team and the Charles County Department of Health's maternal and child health program
Reduce the teen birth rate (ages 15-19)	
Increase the % of pregnancies starting care in the 1st trimester	
Increase the proportion of children who receive blood lead screenings	
Increase the % of students entering kindergarten ready to learn	
Increase the %of students who graduate high school	
Increase the % of adults who are physically active	Health education on physical activity and healthy eating at many community events.
Increase the % of adults who are at a healthy weight	Health education on physical activity and healthy eating at many community events.
Reduce the % of children who are considered obese (high school only)	Support for the county youth triathlon, health education at the county fair
Reduce the % of adults who are current smokers	Quit to assist fax program with the health department cessation program
Reduce the % of youths using any kind of tobacco product (high school only)	
Reduce HIV infection rate (per 100,000 population)	
Reduce Chlamydia infection rate	
Increase life expectancy	
Reduce child maltreatment (per 1,000 population)	
Reduce suicide rate (per 100,000)	Support for the Southern Maryland Out of the Darkness Walk and the American Foundation for Suicide Prevention's trainings in county
Reduce domestic violence (per 100,000)	
Reduce the % of young children with high blood lead levels	
Decrease fall-related mortality (per 100,000)	
Reduce pedestrian injuries on public roads (per 100,000 population)	
Increase the % of affordable housing options	
Increase the % of adolescents receiving an annual wellness checkup	
Increase the % of adults with a usual primary care provider	Campaigns on appropriate use of primary, urgent, and emergent care; Opened a primary care practice to increase county providers
Increase the % of children receiving dental care	
Reduce % uninsured ED visits	Charitable care for those who are uninsured, Work with Health Partners Inc to ensure follow up care for uninsured, work with SeedCo to get individuals signed up for insurance through the exchange
Reduce heart disease mortality (per 100,000)	Heart Healthy Eating, Stroke Support Group, Chronic Disease Self Management Program
Reduce cancer mortality (per 100,000)	Relay for Life, Annual Breast Cancer Luncheon, Health Education on cancer prevention, Chronic Disease Self Management Classes
Reduce diabetes-related emergency department visit rate (per 100,000)	Center for Diabetes, Diabetes Support Group, Diabetes Self Management Program
Reduce hypertension-related emergency department visit rate (per 100,000)	Hypertension Module to the Chronic Disease Self Management Program
Reduce drug induced mortality (per 100,000)	Participation in the county Overdose Fatality Review Team and Overdose Intervention Team, Referral to health department peer recovery specialist program
Reduce mental health-related emergency department visit rate (per 100,000)	Provide access to University of Maryland Medical System webinars on mental health
Reduce addictions-related emergency department visit rate (per 100,000)	Participation in the county Overdose Fatality Review Team and Overdose Intervention Team, Referral to health department peer recovery specialist program, Distribute Narcan
Reduce Alzheimer's disease and other dementias- related hospitalizations (per 100,000)	
Reduce dental-related emergency department visit rate (per 100,000)	

Increase the % of children with recommended vaccinations	
Increase the % vaccinated annually for seasonal influenza	
Reduce asthma-related emergency department visit rate (per 10,000)	

Q139. (Optional) Did your hospital's initiatives in FY 2018 address other, non-SHIP, state health goals? If so, tell us about them below.

#### Q140. Section V - Physician Gaps & Subsidies

Q141. As required under HG §19-303, please select all of the gaps in physician availability in your hospital's CBSA. Select all that apply.

No gaps
Primary care
Mental health
Substance abuse/detoxification
Internal medicine
Dermatology
Dental
Neurosurgery/neurology
General surgery
Orthopedic specialties
Obstetrics
Otolaryngology
Other. Please specify.

Q142. If you list Physician Subsidies in your data in category C of the CB Inventory Sheet, please indicate the category of subsidy, and explain why the services would not otherwise be available to meet patient demand.

Due to the significant physician shortage in the Southern region, UM CRMC does not have adequate pool of community physicians to provide 24 hour professional and administrative services for many required specialities. Contracts with these physicians and groups are needed to provide 24 hour services for patients regardless of their insurance status or ability to pay and make it necessary for UM CRMC to assure that Contractor receives fair market value compensation for the services it is rendering to or for the benefit of Hospital.
N/A
As a result of the prevailing physician shortage (southern Maryland has the highest number of physician specialty shortages in the state); the University of Maryland Charles Regional Medical Center has an insufficient number of specialists within the medical staff. In all of these areas there are not enough physicians to care for patients including uninsured and underinsured in the hospital. Therefore, subsidies are paid to the physicians to provide on call coverage for the Emergency Department and patient care departments.
N/A
Southern Maryland had the highest percentage of physician shortages of all of the regions in Maryland (89.9%). To address the shortage, the University of Maryland Charles Regional Medical Center hired both a Chief Medical Officer and Physician Recruiter and Liaison who are working to successfully attract and retain physicians to the community. Private practice within the community is preferred, but the hospital will employ those physicians when necessary.

Q143. (Optional) Is there any other information about physician gaps that you would like to provide?

- 1	

Q144. (Optional) Please attach any files containing further information regarding physician gaps at your hospital.

Data on Physician Gaps for Charles County.doc 1.8MB application/msword

Q145. Section VI - Financial Assistance Policy (FAP)

AD-0150-Guidelines for the Financial Assistance Program - 03-18.docx 89.2KB application/vnd.openxmlformats-officedocument.wordprocessingml.document

Q147. Upload a copy of the Patient Information Sheet provided to patients in accordance with Health-General §19-214.1(e).

Patient Information brochureCRMC.pub 392KB application/octet-stream

Q148. What is your hospital's household income threshold for medically necessary free care? Please respond with ranges as a percentage of the federal poverty level (FPL).

100% Financial Assistance for medically necessary care provided to uninsured patients with household income between 0% and 300% of the FPL

Q149. What is your hospital's household income threshold for medically necessary reduced cost care? Please respond with ranges as a percentage of the FPL.

Partial Financial Assistance for medically necessary care provided to uninsured patients with household income between 200% and 500% of the FPL

Q150. What are your hospital's criteria for reduced cost medically necessary care for cases of financial hardship? Please respond with ranges as a percentage of the FPL and household income. For example, household income between 301-500% of the FPL and a medical debt incurred over a 12-month period that exceeds 25 percent of household income.

Q151. Provide a brief description of how your hospital's FAP has changed since the ACA Expansion became effective on January 1, 2014.

There has been an increase in quality and affordability of healthcare since ACA's Health Care Coverage Expansion Option became effective on January 1, 2014. It has changed FAP substantially with a decrease in having patient present to the hospital uninsured and/or self-pay status. The status change decreased the uncompensated care for straight self-pay. Another affect of the ACA Health Care Coverage Expansion Option was discontinuing the primary adult care (PAC), substantial impact on the hospital causing additional reduction in uncompensated care since January 1, 2014. Uting the intake or discharge process or when there is contact regarding a billing matter, if a patient discloses financial difficulty or concer with payment of the bill, the patient is provided with FAP information. A packet with the application, criteria, and a documentation checklist is provided. Assistance completing the application is available. Additionally, assistance is provided for patients or the programs. Once an application is available. Additionally, assistance is sent to the patient requesting the missing or incomplete items. Patients may call 301-609-4400 or visit the Call Center for assistance or to drop off their application

Q152. (Optional) Is there any other information about your hospital's FAP that you would like to provide?

Q153. (Optional) Please attach any files containing further information about your hospital's FAP.

10. Appendix II ACA Expansion Option FINAL.docx 13.1KB

application/vnd.openxmlformats-officedocument.wordprocessingml.document

Q154. Summary & Report Submission

Q155.

#### Attention Hospital Staff! IMPORTANT!

You have reached the end of the questions, but you are not quite finished. Once you proceed to the next screen using the right arrow button below, you cannot go backward. For that reason, we strongly recommend that you use the Table of Contents to return to the beginning and double-check your answers.

When you click the right arrow button below, you will see a page with all of your answers together. You will see a link to download a pdf document of your answers, near the top of the page. You can download your answers to share with your leadership, board, or others as required by your internal processes.

Location Data

Location: (39.285598754883, -76.689903259277
Source: GoolP Estimation

**PART TWO: ATTACHMENTS** 

#### **Charles County Community Health Statistics**

The Community Benefit Service Area for the University Of Maryland Charles Regional Medical Center is all 28 zip codes located within the borders of Charles County. This includes the seven zip codes identified above as the Primary Service Area. The University of Maryland Charles Regional Medical Center is Charles County's only hospital and, as such, serves the residents of the entire county.

## <u>Geography</u>

Charles County is located 23 miles south of Washington, D.C. It is one of five Maryland counties, which are part of the Washington, DC-MD-VA metropolitan area. At 458 square miles, Charles County is the eighth largest of Maryland's twenty-four counties and accounts for about 5 percent of Maryland's total landmass. The northern part of the county is the "development district" where commercial, residential, and business growth is focused. The major communities of Charles County are La Plata (the county seat), Port Tobacco, Indian Head, and St Charles, and the main commercial cluster of Hughesville-Waldorf-White Plains. Approximately 60 percent of the county's residents live in the greater Waldorf-La Plata area. By contrast, the southern (Cobb Neck area) and western (Nanjemoy, Indian Head, Marbury) areas of the region still remain very rural with smaller populations.

## **Population**

Charles County has experienced rapid growth since 1970, expanding its population from 47,678 in 1970 to 120,546 in the 2000 census and 146,551 in the 2010 census. The current 2017 Census Bureau estimates the population at 159,700. The magnitude of growth can be seen in the changes in population density. The 1990 census showed that there were 219.4 individuals per square mile, which increased to 261.5 individuals per square mile by 2000, an increase of 19.2%, and to 320.2 individuals per square mile by 2010, an increase of 22.5%.

Source: 2012-2016 US Census Bureau's American Community Survey 5 year estimates and 2017 one-year estimate

## **Transportation**

The percent change in the population growth for Charles County has been slightly greater than the change seen in the Maryland population growth. This growth has created transportation issues for the County, in particular for the "development district" in the northern part of the county where many residents commute to Washington D.C. to work. The average work commute time for a Charles County resident is 42.9 minutes which is higher than the Maryland average of 32.4 minutes (Source US Census Bureau's 2012-2016 American Community Survey 5 year estimates). Public transportation consists of commuter buses for out-of-county travel and the county-run Van Go bus service for in-county transportation.

Source: 2012-2016 US Census Bureau's American Community Survey 5 year estimates

#### **Diversity**

As the population of the county changes, the diversity of the county also increases. The African American population has experienced the greatest increase. In 2000, African Americans made up 26% of

the total Charles County population; by 2017, they comprise 47.5% of the total county population. As of 2017, minorities comprise roughly 59.7% of the Charles County population. The Hispanic community has also seen increases over the past few years. They now comprise 5.8% of the total county population. This is the one of the highest percentages among the 24 Maryland jurisdictions. Charles County also has one of the largest American Indian/Native American populations in the state of Maryland at 0.8% of the total county population.

The 2017 Charles County gender breakdown is approximately 50/50. Males make up 48.2% of the population, and females make up 51.8% of the county population. *Source: 2017 US Census Bureau's American Community Survey 1 year estimate* 

## <u>Economy</u>

Employment and economic indicators for the county are fairly strong. The 2012-2016 US Census American Community Survey estimates that 67.7% of the Charles County population is currently in the labor work force. The 2012-2016 5-year estimate for Charles County found that approximately 7.4% of Charles County individuals are living below the poverty level; however, this is lower than the Maryland rate of 9.3%. The Charles County median household income was \$91,373, well above the Maryland median household income of \$76,067.The diversity of the county is also represented in the business community with 46% of all Charles County businesses being minority-owned firms. This is higher than the State of Maryland at 38%.

Source: 2012-2016 US Census Bureau's American Community Survey 5 year estimates

## **Education**

Charles County has a larger percentage of high school graduates than Maryland (92.8% vs. 89.6%); however, Charles County has a smaller percentage than Maryland of individuals with a bachelor's degree or higher (27.4% vs. 38.4%).

Source: 2012-2016 US Census Bureau's American Community Survey 5 year estimates

## Housing

There is a high level of home ownership in Charles County (77.4%); however, this is slightly down from the 2010 level (81.8%). The median value of a housing unit in Charles County is similar to the Maryland average (\$287,600 vs. \$290,400). Home values across Maryland have decreased and Charles County showed a similar downward trend. The average household size in Charles County is 2.81 persons. *Source: 2012-2016 US Census Bureau's American Community Survey 5 year estimates* 

#### Life Expectancy

The life expectancy for a Charles County resident, as calculated for 2017, was 78.9 years. This is slightly below the state average life expectancy of 79.2 years.

Source: 2017 Maryland Vital Statistics Report

## <u>Births</u>

There were 1,837 births in Charles County in 2017. Charles County represents 45% of the births in Southern Maryland and 2.6% of the total births in Maryland for 2017.

Minorities made up just over half of the babies born in Charles County in 2017 (64%).

Source: 2017 Maryland Vital Statistics Report

## Health Disparities

Health topics where health disparities are seen for the minority population in Charles County:

Health Topic	Indicator	Rate	Source
Heart Disease	Rate of ED visits for	White: 228.6	Maryland SHIP
Prevalence and	hypertension per	Black: 634.2	(Prevalence:
Mortality	100,000 population		HSCRC 2016 and
	Age-adjusted heart	White: 178.7	Mortality: 2014-
	disease mortality rate	Black: 151.1	2016 Maryland
			Vital Statistics
			Report)
Colon and Rectal			2017 Cigarette
Cancer Incidence	Incidence Rates per	White: 37.5	Restitution Fund
	100,000	Winte. 57.5	Program Cancer
	100,000	Black: 30.9	Report (2010-2014
Mortality			rates)
	Mautality Datas way	White: 14.3	
	Mortality Rates per 100,000	Black: 24.2	
	100,000		
Breast Cancer	Incidence Dates per	White: 124.4	2017 Cigaratta
Incidence	Incidence Rates per 100,000	white: 124.4	2017 Cigarette Restitution Fund
Incluence	100,000	Black: 130.4	Program Cancer
			Report (2010-2014
			rates)
		White: 24.8	Tatesy
Mortality	Mortality Rates per		
,	100,000	Black: 29.4	
Prostate Cancer	Incidence Rates per	White: 103.4	2017 Cigarette
	100,000		Restitution Fund
Incidence		Black: 190.7	Program Cancer
			Report (2010-2014
			rates)
Mortality		White: 14.3	
	Mortality Rates per		

	100,000	Black: 43.9	
Diabetes Prevalence	Unadjusted Diabetes ED Visit Rates by Black or White Race	White: 152.7 Black: 335.9	Maryland 2016 HSCRC per SHIP site
Obesity	Unadjusted % Adults at Healthy Weight	Overall: 26.7 White: 25.4 Black: 28.7	Maryland 2016 BRFSS per SHIP site
STD	Rate of Chlamydia infection for all ages per 100,000 (all ages)	Overall: 514.8 Data not available by race and ethnicity	Maryland STD Prevention Program Level data 2016
Asthma	Rate of ED visits for asthma per 10,000	White-54.6 Black-109.1	HSCRC 2016 Per SHIP Site
Infant Mortality	Infant Mortality Rate per 1,000 births	County Overall: 10.89 White/Not Hispanic: 12.2 Black-10.0	2017 Maryland Infant Mortality Report, Vital Statistics Admin.

1. 2017 Charles County Current Population Survey Data. United States Census Bureau. Available at: <u>www.census.gov</u>.

2. 2017 Maryland Vital Statistics Report. Charles County Demographic and Population Data. Maryland Department of Health. Available at <a href="http://www.vsa.maryland.gov">www.vsa.maryland.gov</a>.

3. 2012-2016 US Census Bureau, American Community Survey 5 year estimates, Charles County and Maryland. Available at <u>www.census.gov</u>.

4. Maryland State Health Improvement Process Measures. Accessed on October 2018. Available at: http://charles.md.networkofcare.org/ph/ship-detail.aspx?id=md\_ship17.

5. 2017 Maryland Cigarette Restitution Fund Program's Cancer Report. Maryland Department of Health. Available at: https://phpa.health.maryland.gov/cancer/SiteAssets/Pages/surv\_datareports/2017\_CRF\_Cancer\_Report\_(20170827).pdf. 6. 2016 Chlamydia Infection Rates by Race. Maryland Department of Health. Center for Sexually Transmitted Infection Prevention. Accessed through the Maryland State Health Improvement Process. Available at: http://charles.md.networkofcare.org/ph/ship-detail.aspx?id=md\_ship17.

7. 2017 Maryland Infant Mortality Report. Maryland Vital Statistics Administration. Available at: https://health.maryland.gov/vsa/Pages/reports.aspx.

# Table II: Service Area Demographic Characteristics and Social Determinants:

Demographic Characteristic	Description	Source
Zip Codes included in the organization's CBSA, indicating which include geographic areas where the most vulnerable populations reside.	The Community Benefit Service Area for the University of Maryland Charles Regional Medical Center is all 28 zip codes located within the borders of Charles County. This includes the seven zip codes identified as the Primary Service Area. The University of Maryland Charles Regional Medical Center is Charles County's only hospital and, as such, serves the residents of the entire county.	
	The zip codes of Waldorf (20601, 20602, 20603), White Plains (20695), and Indian Head (20640) represent the geographic areas where the most vulnerable populations reside in Charles County.	
	The lowest average life expectancy is found in 20640, Indian Head, at 74.7 years.	2006-2010 Maryland Vital
	The highest Medicaid enrollment rate was in 20602, Waldorf. The highest percentage of low birth weight babies was in 20695, White Plains.	Statistics 2007-2011 MD
		Medicaid Program 2006-2010 Maryland Vital Statistics
	The highest WIC participation rate was in 20602, Waldorf. The WIC participation rate was also high in Indian Head, 20640.	2007-2011 MD WIC Program
	The 2006-2011 All-cause mortality for Indian Head was 942.6 per 100,000, above the Maryland state rate.	2006-2011 Maryland Vital Statistics
	The 2006-2010 heart disease mortality for Indian Head was 232.3, also above the Maryland state rate.	2006-2010 Maryland Vital Statistics
Median Household Income within the CBSA	\$91,373	2012-2016 US Census American Community Survey

		5 year estimate
Percentage of households with incomes below the federal poverty guidelines within the CBSA	5.8%	2012-2016 US Census American Community Survey 5 year estimate
For counties within the CBSA, what is the percentage of uninsured for each county? This information may be available using the following links: http://census.gov/hhes/www/hlthins/data/acs /aff.html	4.4%	2012-2016 American Community Survey 5-Year Estimate
http://planning.maryland.gov/msdc/American _Community_Survey/2009ACS.shtml		
Percentage of Medicaid recipients by County within the CBSA.	15.7%	Fiscal Year 2016 Maryland Medicaid e-Health Statistics: Medicaid Enrollment Rates
Life Expectancy by County within the CBSA (including by race and ethnicity where data are available).	The life expectancy from birth for a Charles County resident as calculated for 2015-2017 was 78.9 years. This is slightly below the state average life expectancy of 79.7 years. White: 78.2 Black: 79.5	2017 Maryland Vita Statistics Report. Charles County Demographic and Population Data. MDH
Mortality Rates by County within the CBSA (including by race and ethnicity where data are available).	All-cause death rate for Charles County for 2017 is 683.8 per 100,000 population. This is below the Maryland state average death rate of 826.3 per 100,000.	2017 Charles Co. Death data, 2017 Maryland Vital Statistics Report
	White: 1024.1	
	Black: 489.8 Asian/PI: 261.1	
	American Indian: 407.5	
	Hispanic: 161.6	
	The rate among the White population is greater than the other races because they make up the majority of the aging population in the county. Two-thirds of the 65+ population in Charles County (66%) are White. The minority populations are moving into Charles County and are a younger	

	population; therefore, they have lower mortality rates. The	
	median age in Charles County is 34 years.	
Access to healthy food, transportation and education, housing quality and exposure to environmental factors that negatively affect health status by County within the CBSA. (to the extent information is available from local or county jurisdictions such as the local health officer, local county officials, or other	<ul> <li>Access to healthy food:</li> <li>3 Census tracts with low income and low access to food: 2 in Indian Head and 1 in Waldorf (Both primary service area zip codes)</li> </ul>	USDA 2016, Food Access Research Maps
resources)	Transportation: <ul> <li>Mean travel time to work: 42.9 min</li> </ul> Environmental Factors:	2012-2016 US Census ACS 2016 MD Department of
	<ul> <li># of days Air Quality Index exceeds 100: 1.7</li> <li>% of children tested who have blood lead levels ≥ 10 mg/dl: 0.10% (2015)(Goal: .288)</li> </ul>	Planning from Maryland SHIP
	Housing:	
	<ul> <li>Home ownership: 77.4%</li> <li>Renter occupied housing: 22.6%</li> <li>Affordable housing: the % of houses sold that are affordable on a median teacher's salary: 35.8%</li> </ul>	2012-2016 US Census Data, <i>American</i> <i>Community Survey</i> 5 year estimates, 2016 Maryland Department of Planning from Maryland SHIP
	Access to Care:	
	<ul> <li>70% of Charles County residents travel outside of the county for medical care at some point.</li> <li>% Mothers who received prenatal care 1<sup>st</sup> trimester ; 63.2%</li> </ul>	2015 Charles County Health Needs Assessment
	<ul> <li>White/NH: 69.3%</li> <li>Black: 64.4%</li> </ul>	2017 Maryland Vital Statistics Report
	<ul> <li>Hispanic: 40.6%</li> </ul>	
	<ul> <li>Asian/Pacific Islander: 54.5%</li> </ul>	

		•
	o American Indian: 62.5%	
	• Infant Mortality Rate: 10.9 per 1000 live births	2017 Maryland Vital Statistics
	• White/NH: 12.2	Report
	<ul> <li>Black: 10.0</li> </ul>	
	• Number of federally designated medically underserved areas in Charles County: 6	HPSA MUS/MUP Designations as of
	o Brandywine	November 7, 2018
	o Allens Fresh	
	o Thompkinsville	
	<ul> <li>Hughesville</li> </ul>	
	o Marbury	
	<ul> <li>Nanjemoy</li> </ul>	
	<ul> <li>Number of physician shortage specialties in Southern Maryland: 28</li> </ul>	2007 Maryland Physician Workforce Study
	Physician-to-population ratios in Southern Maryland below the HRSA benchmark for all types of physician	2011 MD workforce Study Health Resources and Services
	Education:	
	• 92.8% persons 25+ high school graduates	2012-2016 US
	• 27.4% persons 25+ bachelor's degree or higher	Census Bureau's American Community Survey 5 year estimates
Available detail on race, ethnicity, and	Population: 159,700	2011-2015 US
language within CBSA	Sex:	Census , American Community Survey
	• Female 51.8%	5 year estimate and 2016 1 year
	• Male: 48.2%	estimates

Race and Ethnicity:
• White 44.3%
• Black 47.5%
American Indian and Alaska native 0.8%
• Asian alone 3.4%
Native Hawaiian and Other Pacific Islanders 0.1%
• Person reporting 2 or more races 3.9%
Hispanic or Latino 5.8%
• White not Hispanic 40.3%
Age:
• Persons under 5 years 6.1%
• Persons under 18 years 24.2%
• Persons 65 years and over 12.1%
Language:
• Language other than English spoken at home: 7.7%

#### Data on Physician Gaps for Charles County:

#### 2011 Maryland Health Care Workforce Study:

2011 Maryland Health Care Commission (MHCC)'s Physician Workforce Study highlighted the physician workforce in Maryland. This study looked at the HRSA Area Health Resource File for 2009 and 2010 to determine the supply of physicians in Maryland and its regions. Charles County has been included in the Southern Maryland region with Calvert and St Mary's Counties.

As illustrated by the table below, Southern Maryland has physician to population ratios significantly below the HRSA benchmark for all types of physicians.

	Total	Primary Care	Medical Specialties	Surgical Specialties	All Other
Maryland physicians per 1	1000, residents	excluded, wit	th all adjustme	nts	
Baltimore Metro	2.85	0.86	0.48	0.61	0.90
Eastern Shore	1.86	0.62	0.27	0.39	0.57
National Capital	2.25	0.72	0.41	0.48	0.64
Western	2.17	0.73	0.39	0.42	0.63
Southern	1.34	0.53	0.25	0.26	0.30
Total	2.44	0.77	0.42	0.52	0.74
Memo: HRSA baseline, interns excluded, with all adjustments	1.93	0.69	0.27	0.43	0.53
Percent difference from H	RSA baseline				
Baltimore Metro	48%	24%	76%	41%	70%
Eastern Shore	-4%	-10%	0%	-11%	8%
National Capital	17%	4%	49%	11%	21%
Western	12%	5%	41%	-4%	19%
Southern	-31%	-24%	-8%	-40%	-43%
Total	27%	11%	54%	19%	39%

Table 10: Maryland Supply by Type of Physician and Region 2009/2010

The Maryland physician supply ratios were adjusted to account for variation in average patient-care hours. Even with the adjustment, Southern Maryland continued to see low physician to population ratios. Southern Maryland region had a 26% total physician deficiency versus the HRSA standard. This was the only region in Maryland to have such a significant deficiency. The Southern Maryland region also had physician supply deficiencies for primary care (19%), medical specialties (7%), surgical specialties (34%), and all other physicians (39%). Four out of the five physician supply deficiencies are greater than 10% below the HRSA standard.

Maryland Physician Supply Versus HRSA Standard, All Adjustments								
Region	Total	Primary Care	Medical Specialties	Surgical Specialties	All Other			
Entire State	27%	11%	54%	19%	39%			
Baltimore Metro	44%	21%	69%	40%	66%			
Eastern Shore	4%	0%	8%	-2%	13%			
National Capital	18%	4%	56%	8%	23%			
Western	20%	12%	48%	3%	29%			
Southern	-26%	-19%	-7%	-34%	-39%			
Key: Gre	Key: Green = >10%, Yellow = -10% to 10%, Red = <-10%							

Note: Positive percentage indicates supply in excess of HRSA Standard, and negative percent indicates a supply deficit compared to the HRSA Standard. Southern: Charles, Calvert, and St Mary's Counties

# Study implications for Southern Maryland from the 2011 Maryland Physician Workforce Study include:

Residents are likely to travel out of area for care:

• Physicians in Southern Maryland provide about 67% of Medicare beneficiary's total Medicare physician care. Residents receive 14% of physician care in Mont/PG counties and 12% in out-of-state (probably DC)

					Phy:	sician	Loca	ation							
Beneficiary	Balt	imore	Easte	m	Nati	onal	We	stern	Sou	thern	Out	of	Tota	al	% of
Residence	Met	ro	Shore		Cap	ital					state				spending in
															own region
Baltimore Metro	\$	2,503	\$	12	\$	56	\$	23	\$	7	\$	74	\$	2,675	94%
Eastern Shore	\$	299	\$	1,712	\$	26	\$	6	\$	2	\$	318	\$	2,362	72%
National Capital	\$	159	\$	4	\$	2,335	\$	15	\$	73	\$	595	\$	3,181	73%
Western	\$	121	\$	8	\$	101	\$	1,834	\$	3	\$	224	\$	2,290	80%
Southern	\$	182	\$	4	\$	378	\$	6	\$	1,806	\$	316	\$	2,692	67%

## Table 14: Intrastate Travel for Care, Medicare Fee-for-Service Part B Beneficiaries, 2009

• Southern Maryland physicians are as likely as physicians overall to participate in Medicaid/Medicare and to accept new patients.

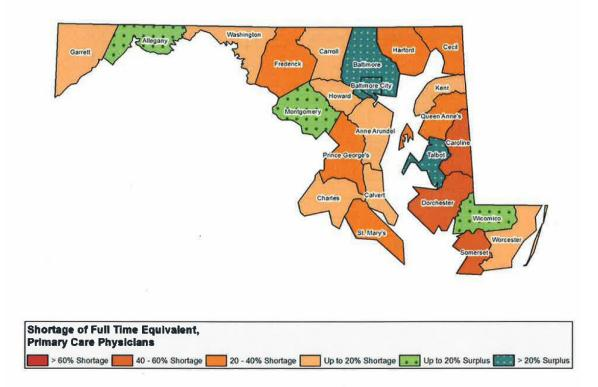
	Med	icaid	Medicare			
Region	% of practices accepting Medicaid	Of those, % accepting new Medicaid patients	% of practices accepting Medicare	Of those, % accepting new Medicare		
Percent of physicians						
Baltimore Metro	80%	88%	85%	94%		
Eastern Shore	89%	90%	91%	94%		
National Capital	61%	85%	79%	93%		
Western	80%	85%	86%	91%		
Southern	86%	86%	89%	93%		
Total	75%	87%	84%	94%		
Percent difference from	m state average					
Baltimore Metro	6%	1%	2%	1%		
Eastern Shore	18%	4%	8%	1%		
National Capital	-19%	-2%	-6%	-1%		
Western	6%	-3%	2%	-3%		
Southern	15%	-1%	6%	0%		
Total	0%	0%	0%	0%		

#### Maryland Health Workforce Study Phase 2 Report, January 2014:

In January 2014, the Maryland Health Care Commission (MHCC) released a second report detailing Phase 2 of the Maryland Health Workforce Study. This study assessed health workforce distribution and the adequacy of supply. Using funding from the Robert Wood Johnson Foundation, the MHCC was able to study the Maryland healthcare workforce on the state and jurisdictional level. Phase II presents estimates of current supply and demand for health professions designated by MHCC as high priority in supporting Maryland's transition to health reform, and for which data were readily available for estimating supply and demand. These professions included primary care specialties and psychiatrists. Current supply estimates were also presented for psychologists, social workers, counselors, physician assistants, pharmacists, registered nurses, and dentists.

Demand modeling: Estimates of the current demand for healthcare providers were developed using the IHS Healthcare Demand Micro-simulation Model. The major components of this model include: 1. A population database that contains characteristics and health risk factors for a representative sample of the population in each Maryland count; 2. Equations that relate a person's characteristics to his or her demand for healthcare services by care delivery setting; and 3. Staffing patterns that convert demand for healthcare services to demand for full time equivalent (FTE) providers.

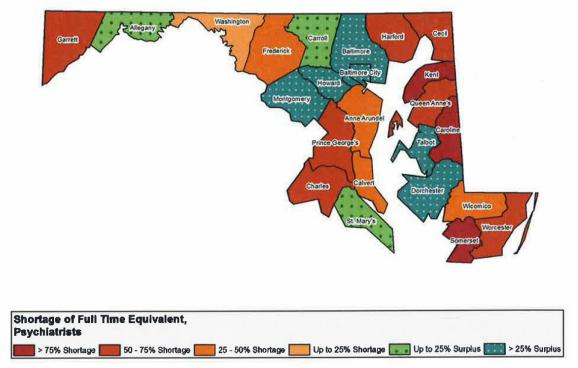
In Charles County, the primary care physician FTE demand is greater than the primary care FTE supply (7.4 vs. 6.1). There is an 18% shortfall in the primary care services supply to fulfill the current demand. Charles County falls in the "Up to 20% Shortage Area" for primary care physician supply. See Map 1 below.



#### Map 1: Maryland County-Level Adequacy of FTE Primary Care Physician Supply

The FTE per 10,000 supply rates for professional counselors, social workers, and psychologists in Charles County is much lower than the rates for Maryland. The Charles County FTE rate for physician assistants is the only rate that came close to the Maryland state supply rate.

The demand for psychiatrists in Charles County is much higher than the county supply for psychiatry. Charles County has a shortage between 50-75% of full time equivalent psychiatrists. See Map 2 below.



### Map 2: Maryland county-Level Adequacy of FTE Psychiatrist Supply

2011 County Physician/Nurse Specialty Data:

The US Department of Health and Human Services' Health Resources and Services Administration publishes information on the number of physicians and nurses by speciality for each state. 2011 data on the number of pediatricians, nurse practitioners, nurse midwives, general surgeons, general practitioners, OBGYN's, internal medicine physicians, and family medicine practitioners were compiled for Maryland and its jurisdictions. Specialities where Charles County is in lower half of the Maryland jurisdictions include OBGYN, nurse practitioners, and general surgeons.

#### Primary Care Physicians Ratio:

Access to care requires not only financial coverage, but also access to providers. While high rates of specialist physicians have been shown to be associated with higher, and perhaps unnecessary utilization, sufficient availability of primary care physicians is essential for preventive and primary care, and when needed, referrals to appropriate specialty care. Using data from the Area Health Resource File and the American Medical Association, the County Health Rankings were able to provide 2012 primary care physician ratios for all United States counties. For 2012, the Charles County primary care physician ratio was 2035:1. Primary Care Physicians (PCP) is defined as the ratio of the population to total primary care physicians. Primary care physicians include non-federal, practicing physicians (M.D.'s and D.O.'s) under age 75 specializing in general practice medicine, family medicine, internal medicine, and pediatrics. The 2012 Charles County PCP ratio is almost twice as high as the Maryland state ratio of 1131:1.



**Organizational Policy & Procedure Manual** 

## TITLE: GUIDELINES FOR THE FINANCIAL ASSISTANCE PROGRAM

POLICY NUMBER: AD-0150

#### EFFECTIVE: January, 1999

LAST REVISED: March 2018

#### POLICY:

- 1. This policy applies to University of Maryland Charles Regional Medical Center (UM CRMC). UM CRMC is committed to providing financial assistance to persons who have health care needs and are uninsured, underinsured, ineligible for a government program, or otherwise unable to pay, for medically necessary care based on their individual financial situation.
- 2. It is the policy of UM CRMC to provide Financial Assistance based on indigence or high medical expenses for patients who meet specified financial criteria and request such assistance. The purpose of the following policy statement is to describe how applications for Financial Assistance should be made, the criteria for eligibility, and the steps for processing applications.
- 3. UM CRMC will publish the availability of Financial Assistance on a yearly basis in the local newspapers and will post notices of availability at appropriate intake locations as well as the Billing Office and key patient access areas. A Financial Assistance Information Sheet will be provided to patients receiving inpatient services, and a Financial Assistance Information Sheet will be made available to all patients upon request.
- 4. Financial Assistance may be extended when a review of a patient's individual financial circumstances has been conducted and documented. This may include the patient's existing medical expenses, including any accounts having gone to bad debt, as well as projected medical expenses.
- 5. UM CRMC retains the right in its sole discretion to determine a patient's ability to pay. All patients presenting for emergency services will be treated regardless of their ability to pay. For emergent services, applications to the Financial Assistance Program will be accepted, reviewed, and evaluated retrospectively and will not delay patients from receiving care.
- 6. Account(s) will be written off to bad debt and assigned to a collection agency generally between 90 120 days from the date of discharge and after communication with the customer has failed to produce a plan to liquidate the account(s). With approval from the Patient Accounts Department, Extraordinary Collection Actions (ECAs) may be taken on accounts that have not been disputed or are not on a payment arrangement. These actions will occur no earlier than 120 days from submission of first bill to the patient and will be preceded by notice 30 days prior to commencement of the action. Availability of financial assistance will be communicated to the patient and a presumptive eligibility review will occur prior to any action being taken.

- 7. UM CRMC staff/designee may pursue all collection activities available for the purpose of collecting amounts legally due and owed to include the following:
  - Dunning
  - Suit
  - Exercise of liens
  - Wage attachments

#### PROCEDURE:

### I. Program Eligibility

A. Consistent with our mission to deliver compassionate and high quality healthcare services and to advocate for those who are poor, UM CRMC strives to ensure that the financial capacity of people who need health care services does not prevent them from seeking or receiving care. UM CRMC reserves the right to grant Financial Assistance without formal application being made by our patients.

Specific exclusions to coverage under the Financial Assistance program may include the following:

- 1. Services provided by healthcare providers not affiliated with UM CRMC (e.g., home health services)
- 2. Patients whose insurance denies coverage for services due to patient's noncompliance with insurance restrictions, rules and access (e.g., insurance requires use of capitated facility and patient was non-compliant; therefore claim was denied), are not eligible for the Financial Assistance Program
  - a. Generally, the Financial Assistance Program is not available to cover services that are denied by a patient's insurance company; however, exceptions may be made considering medical and programmatic implications
- 3. Unpaid balances resulting from cosmetic or other non-medically necessary services
- 4. Patient convenience items
- 5. Patient meals and lodging
- 6. Physician charges related to the date of service are excluded from UM CRMC's financial assistance policy. Patients who wish to pursue financial assistance for physician-related bills must contact the physician directly
- B. Patients may become ineligible for Financial Assistance for the following reasons:
  - 1. Refusal to provide requested documentation or providing incomplete information

- 2. Have insurance coverage through an HMO, PPO, Workers Compensation, Medicaid, or other insurance programs that deny access to UM CRMC due to insurance plan restrictions/limits
- 3. Failure to pay co-payments as required by the Financial Assistance Program.
- 4. Failure to keep current on existing payment arrangements with UM CRMC
- 5. Failure to make appropriate arrangements on past payment obligations owed to UM CRMC (including those patients who were referred to an outside collection agency for a previous debt)
- 6. Refusal to be screened or apply for other assistance programs prior to submitting an application to the Financial Assistance Program
- 7. Refusal to divulge information pertaining to legal liability claim
- C. Patients who become ineligible for the program will be required to pay any open balances and may be referred to a bad debt service if the balance remains unpaid in the agreed upon time periods.
- D. Patients who indicate they are financially unable to pay an outstanding balance(s) shall be required to submit a Financial Assistance Application unless they meet Presumptive Financial Assistance (See Section II below) eligibility criteria. If patient qualifies for COBRA coverage, patient's financial ability to pay COBRA insurance premiums shall be reviewed by appropriate personnel and recommendations shall be made to Senior Leadership.
- E. Standard financial assistance coverage amounts will be calculated based upon 200-300% of income, and hardship will be calculated based on hardship guidelines, as defined by federal poverty guidelines and follows the sliding scale (ATTACHMENT I).

### II. Presumptive Financial Assistance

- Patients may also be considered for Presumptive Financial Assistance Eligibility. Α. There are instances when a patient may appear eligible for Financial Assistance, but there is no Financial Assistance form and/or supporting documentation on file. Often there is adequate information provided by the patient or through other sources, which could provide sufficient evidence to provide the patient with Financial Assistance. In the event there is no evidence to support a patient's eligibility for financial assistance, UM CRMC reserves the right to use outside agencies or information in determining estimated income amounts for the basis of determining Financial Assistance eligibility and potential reduced care rates. Once determined, due to the inherent nature of presumptive circumstances, the only Financial Assistance that can be granted is a 100% write-off of the account balance. Presumptive Financial Assistance Eligibility shall only cover the patient's specific date of service. If patient is receiving any of the programs listed below and completed an application for financial assistance, the application may be processed to provide patient with a longer term of assistance. Presumptive eligibility may be determined on the basis of individual life circumstances that may include:
  - 1. Active Medical Assistance pharmacy coverage.

- 2. Qualified Medicare Beneficiary ("QMB") coverage (covers Medicare deductibles) and Special Low Income Medicare Beneficiary ("SLMB") coverage (covers Medicare Part B premiums).
- 3. Homelessness.
- 4. Medical Assistance and Medicaid Managed Care patients for services provided in the ER beyond the coverage of these programs.
- 5. Maryland Public Health System Emergency Petition patients.
- 6. Participation in Women, Infants and Children Programs ("WIC")
- 7. Food Stamp eligibility.
- 8. Maryland eligibility Family Planning Only.
- 9. Eligibility for other state or local assistance programs.
- 10. Patient is deceased with no known estate.
- 11. Patients that are determined to meet eligibility criteria established under former State Only Medical Assistance Program.
- B. Specific services or criteria that are ineligible for Presumptive Financial Assistance include:
  - 1. Purely elective procedures (e.g., Cosmetic procedures) are not covered under the program.

#### III. Medical Hardship

- A. Patients falling outside of conventional income or presumptive Financial Assistance criteria are potentially eligible for bill reduction through the Medical Hardship program.
  - 1. Medical Hardship criteria is State defined:
    - a. Combined household income less than 500% of federal poverty guidelines.
    - b. Having incurred collective family hospital medical debt at UM CRMC exceeding 25% of the combined household income during a 12-month period. The eligibility period is 12-month from the date that the Medical Hardship application was approved.
    - c. The medical debt includes co-payments, co-insurance, and deductibles.
- B. Patient balance after insurance:
  - 1. UM CRMC applies the State established income, medical debt and time frame criteria to patient balance after insurance applications.
- C. Coverage amounts will be calculated based on household up to 500% of federal poverty levels and the sliding scale below.

ATTACHMENT I

		% of Federal Poverty Level Income - 2018											
		Up to	Up to	Up to	Up to	Up to	Up to	Up to	Up to	Up to	Up to		
		200%	210%	220%	230%	240%	250%	260%	270%	280%	300%	3009	<b>% - 500%</b>
Size of	FPL				Standard Fina	ncial Assistan	ce - % of Redu	ction in Charge	S			Medica	I Hardship
Family Unit	Income	100%	90%	80%	70%	60%	50%	40%	30%	20%	10%		oonsibility is 25% ncome
1	12,140	24,280	25,494	26,708	27,922	29,136	30,350	31,564	32,778	33,992	35,206	36,420	60,700
2	16,460	32,920	34,566	36,212	37,858	2 39,504	41,150	42,796	44,442	46,088	47,734	49,380	82,300
3	20,780	41,560	43,638	45,716	47,794	49,872	51,950	54,028	56,106	58,184	60,262	62,340	103,900
4	25,100	50,200	52,710	55,220	57,730	60,240	62,750	65,260	67,770	70,280	72,790	75,300	125,500
5	29,420	<b>1</b> 58,840	61,782	64,724	67,666	70,608	73,550	76,492	79,434	82,376	85,318	88,260	147,100
6	33,740	67,480	70,854	74,228	77,602	80,976	84,350	87,724	91,098	94,472	97,846	101,220	168,700
7	38,060	76,120	79,926	83,732	87,538	91,344	95,150	98,956	102,752	106,568	110,374	114,180	190,300
8	42,380	84,760	88,998	93,236	97,474	101,712	105,950	110,188	114,426	118,664	122,902	127,140	211,900

Sliding Scale

#### FINANCIAL ASSISTANCE – INCOME GUIDELINES

For families with more than 8 persons, add \$4,320 for each additional person.

Patient Income and Eligibility Examples:

Example #1	Example #2	Example #3
<ul> <li>Patient earns \$59,500 per year</li> <li>There are 5 people in the patient's family</li> <li>The % of potential Finance Assistance coverage would equal 90% (they earn more than \$58,840 but less than \$61,782)</li> </ul>	<ul> <li>Patient earns \$40,500 per year</li> <li>There are 2 people in patient's family</li> <li>The % of potential Financial Assistance coverage would equal 50% (they earn more than \$39,504 but less than \$41,150)</li> </ul>	<ul> <li>Patient earns \$60,000 per year</li> <li>There is 1 person in the family</li> <li>The balance owed is \$20,000</li> <li>This patient qualifies for Hardship coverage, ; patient</li> </ul>
		responsibility is \$15,000 (25% of \$60,000)

FPL = Federal Poverty Levels

- D. If determined eligible, patients and their immediate family are certified for a 12-month period effective with the date on which the reduced cost medically necessary care was initially received.
- E. Individual patient situation consideration:
  - 1. UM CRMC reserves the right to consider individual patient and family financial situation to grant reduced cost care in excess of State established criteria.
  - 2. The eligibility duration and discount amount is patient-situation specific.
  - 3. Patient balance after insurance accounts may be eligible for consideration.
  - 4. Cases falling into this category require management level review and approval.
- F. In situations where a patient is eligible for both Medical Hardship and the standard Financial Assistance programs, UM CRMC is to apply the greater of the two discounts.
- G. Patient is required to notify UM CRMC of their potential eligibility for this component of the financial assistance program.

### IV. Asset Consideration

- A. Assets are generally not considered as part of Financial Assistance eligibility determination unless they are deemed substantial enough to cover all or part of the patient responsibility without causing undue hardship. Individual patient financial situation such as the ability to replenish the asset and future income potential are taken into consideration whenever assets are reviewed.
- B. Under current legislation, the following assets are exempt from consideration:
  - 1. The first \$10,000 of monetary assets for individuals, and the first \$25,000 of monetary assets for families.
  - 2. Up to \$150,000 in primary residence equity.
  - 3. Retirement assets, regardless of balance, to which the IRS has granted preferential tax treatment as a retirement, account, including but not limited to, deferred compensation plans qualified under the IRS code or nonqualified deferred compensation plans. Generally, this consists of plans that are tax exempt and/or have penalties for early withdrawal.

#### V. Appeals

- A. Patients whose financial assistance applications are denied have the option to appeal the decision.
- B. Appeals can be initiated in writing.
- C. Patients are encouraged to submit additional supporting documentation justifying why the denial should be overturned.
- D. Appeals are documented. They are then reviewed by the next level of management above the representative who denied the original application.

- E. If the first level appeal does not result in the denial being overturned, patients have the option of escalating to the next level of management for additional reconsideration.
- F. The escalation can progress up to the Chief Financial Officer who will render a final decision.
- G. A letter of final determination will be submitted to each patient who has formally submitted an appeal.

### VI. Procedures

- A. UM CRMC will provide a trained person or persons who will be responsible for taking Financial Assistance applications in Patient Access and Patient Accounts. These staff can be Financial Counselors, Billing Staff, Customer Service, etc.
- B. Every possible effort will be made to provide financial clearance prior to date of service. The financial assistance application process will be open up to at least 240 days after the first post-discharge patient bill is sent. Where possible, designated staff will consult via phone or meet with patients who request Financial Assistance to determine if they meet preliminary criteria for assistance.
  - 1. Staff will complete an eligibility check with the Medicaid program to verify whether the patient has current coverage.
  - 2. To facilitate this process each applicant must provide information about family size and income (as defined by Medicaid regulations). To help applicants complete the process, we will provide an application that will let them know what paperwork is required for a final determination of eligibility.
  - 3. UM CRMC will not require documentation beyond that necessary to validate the information on the Financial Assistance Application.
  - 4. Applications initiated by the patient will be tracked, worked and eligibility determined within 30 days of receipt of completed application. A letter of final determination will be submitted to each patient that has formally requested financial assistance.
  - 5. Incomplete applications/missing documentation will be noted in patient's account, and original documents will be returned to patient with instruction to complete and return for processing.
- C. In addition to a completed Financial Assistance Application, patients may be required to submit:
  - 1. A copy of their most recent Federal Income Tax Return (if married and filing separately, then also a copy spouse's tax return and a copy of any other person's tax return whose income is considered part of the family income as defined by Medicaid regulations); proof of disability income (if applicable)
  - 2. A copy of their most recent pay stubs (if employed), other evidence of income of any other person whose income is considered part of the family income as defined by Medicaid regulations or documentation of how they are paying for living expenses
  - 3. Proof of social security income (if applicable).
  - 4. A Medical Assistance Notice of Determination (if applicable)

- 5. Proof of U.S. citizenship or lawful permanent residence status (green card)
- 6. Work permit and copy of Social Security card
- 7. Reasonable proof of other declared expenses
- 8. If unemployed, reasonable proof of unemployment such as statement from the Office of Unemployment Insurance, a statement from current source of financial support, etc.
- 9. Written request for missing information will be sent to the patient. Where appropriate, oral submission of needed information will be accepted
- D. A patient can qualify for Financial Assistance either through lack of sufficient insurance or excessive medical expenses. Once a patient has submitted all the required information, appropriate personnel will review and analyze the application and forward it to the Patient Financial Services Department for final determination of eligibility based on UM CRMC guidelines.
  - 1. If the patient's application for Financial Assistance is determined to be complete and appropriate, appropriate personnel will recommend the patient's level of eligibility.
    - a. If the patient does qualify for financial clearance, appropriate personnel will notify scheduling department who may then schedule the patient for the appropriate service
    - b. If the patient does not qualify for financial clearance, appropriate personnel will notify the scheduling staff of the determination and the non-emergent/urgent services will not be scheduled
    - c. A decision that the patient may not be scheduled for nonemergent/urgent services may be reconsidered upon request
- E. Once a patient is approved for Financial Assistance, Financial Assistance coverage may be effective for the month of determination up to three (3) years prior and the following three (3) calendar months. With the exception of Presumptive Financial Assistance cases which are date of service specific eligible and Medical Hardship who have twelve (12) calendar months of eligibility. If additional healthcare services are provided beyond the approval period, patients must reapply to the program for clearance. Payments made for care received during the financial assistance eligibility window that exceed the patient's determined responsibility will be refunded if that amount exceeds \$5.00.
- F. The following may result in the reconsideration of Financial Assistance approval:
  - 1. Post approval discovery of an ability to pay
  - 2. Changes to the patient's income, assets, expenses or family status which are expected to be communicated to UM CRMC
- G. Patients with three (3) or twelve (12) months certification periods have the responsibility (patient or guarantor) to advise of their eligibility status for the program at the time of registration or upon receiving a statement.

H. If patient is determined to be ineligible, all efforts to collect co-pays, deductibles or a percentage of the expected balance for the service will be made prior to the date of service or may be scheduled for collection on the date of service.

## UNIVERSITY OF MARYLAND CHARLES REGIONAL MEDICAL CENTER

TITLE:	GUIDELINES FOR THE FINANCIAL ASSISTANCE PROGRAM					
FUNCTION:	Administrative					
POLICY NUMBER:	AD-0150					
ISSUE DATE:	01/99					
REVIEW/REVISED DATE:						
Revised: 04/00 Revised: 07/03 Revised: 04/06 Revised: 04/10 Revised: 02/13 Revised: 02/15 Revised: 02/17	Revised: 05/01 Revised: 01/04 Revised: 05/07 Revised: 03/11 Name Change: 07/13 Revised: 02/16 Revised: 03/18	Revised: 06/02 Revised: 11/04 Revised: 05/08 Revised: 02/12 Revised: 03/14 Revised: 05/16				

#### **APPROVED BY:**

Shelley Culhane Chair, Board of Directors	Date
Noel Cervino President & CEO	Date
Erik Boas Sr. Vice President, Finance/CFO	Date

**NOTE:** This policy was previously LD-004 (as of 04/10).

#### Disclosure Statement

Effective July 1, 2013, the name of Civista Health, Inc. was changed to University of Maryland Charles Regional Health, Inc. and the name of Civista Medical Center, Inc. was changed to University of Maryland Charles Regional Medical Center. For purposes of all Policies and Procedures, these new names are now operational and any inadvertent mention of Civista Health, Inc. or Civista Medical Center is now incorrect.

The shared drive is the official location for Organizational Policies and Procedures for University of Maryland Charles Regional Medical Center. The original of this Organizational Policy and Procedure document with required signature is available for review during regular business hours by contacting the Information Technology Department at 301-609-4495. University of Maryland Charles Regional Medical Center reserves the right to update or modify all policies, procedures, and forms at any time and without prior notice, by posting the revised version on this drive. **NOTE:** To ensure the integrity of these documents, each page is either scanned or converted and placed on this drive as a duplicate of the original.

## **Contact Information**

If you feel your rights have been violated in any way, please contact Performance Improvement immediately by calling 301-609-4715


#### **Contact & Phone Numbers:**

For customer Service in Billing, the hours of operation are 8:30am–4:00pm., Monday through Friday. We can be reached at 301-609-4400

Patient Financial services: 301-609-4400

Maryland Medical Assistance 800-284-4510

Department of Labor, Licensing and Regulation: 301-645-8712





## PATIENT INFORMATION



5 Garrett Ave. PO Box 1070 La Plata, MD 20646 Phone: 301-609-4000 www.charlesregional.org



#### **Patient's Rights & Obligations**

#### You have the right to:

- 1. Receive care and treatment at this hospital despite the ability to pay.
- 2. Receive consideration and respect by the staff during every phase of your care.
- 3. Be treated with dignity, respecting your spiritual, cultural, and personal values and beliefs.
- 4. Have respect for your privacy and for the confidentiality of information about you and your medical condition.
- 5. Be involved in decisions affecting your health care and well-being.
- 6. Know the name of the physician responsible for directing and coordinating your care as well as the names of other hospital caregivers.
- 7. Be informed about procedures and treatment and to refuse treatment as permitted by law.
- 8. Have questions answered about your condition and course of treatment.
- 9. Expect the health care professionals will accept and act upon your reports of pain and will provide education and resources available relating to pain management.
- 10. Be informed of available resources for resolving disputes, grievances, and conflicts.
- 11. Receive a written bill stating the Medical Center's charges.

#### You have the responsibility to:

- 1. Provide, to the best of your ability, accurate and complete information about present complaints, past illnesses, hospitalizations, medications, and other matters relating to your health.
- 2. Ask questions and request clear explanations of your care treatments and service in order to make informed decisions.
- 3. Follow the care, treatment, and service plan developed.
- 4. Be responsible for the outcomes if you do not follow the care, treatment and service plan provided to you.

- 5. Provide a copy of your advance directives power of attorney or domestic partnership affidavit if you have created such documents, to those responsible for your care while you are in the hospital.
- 6. Know and follow hospital rules and regulation, showing respect and consideration for other patients and individuals providing your health care.
- 7. Meet the financial commitments made with Civista Medical Center.
- 8. Inform Civista Medical Center as soon as possible if you believe that any of your rights have been or may be violated. You may do this at any time by calling the Office of the President at 301-609-4265 or Performance Improvement at 301-609-4715.

Hospital billing can be confusing. We hope that this brochure answers some of the questions that you may have regarding billing.

#### **Physician Billing**

You will receive multiple bills for your visit to the emergency room; as well as multiple bills for outpatient/inpatient services. Charles Regional Medical Center will submit a bill to you or your insurance company for our facility charges and/or the "technical" portion of the services. Your physician, surgeon, anesthesiologist, pathologist, radiologist, cardiologist, and Emergency Department physician will bill you separately for their professional services. Please contact them directly with your billing questions.

#### **Emergency Medical Associates** 240-686-2310

University of Maryland Faculty Physicisans, Inc. 888-243-8890

New Bridge Anesthesia Anesthesia 301-638-4400

ABEO (Pathology Billing). 240-566-1603

Charles Regional Medical Center understands that patients may be faced with a difficult financial situation when they incur medical bills that are not covered by insurance. We encourage every patient and family to pursue all available programs that may be offered through the local Department of Social Services.

#### **Financial Assistant**

Charles Regional Medical Center can offer financial assistance to our patients who are denied state assistance. Please speak with a Customer Service Representative to determine if you may be eligible for either full or discounted services under this program. You may also contact a Customer Service Representative at 301-609-4400 for further information. Our financial aid programs will only apply to your hospital bills, and again, we encourage you to contact the Department of Social Services for assistance in paying your medical bills.



5 Garrett Ave. PO Box 1070 La Plata, MD 20646 Phone: 301-609-4000 www.charlesregional.org

## New Financial Assistance Policy Changes Pursuant to the ACA

### ACA Health Care Coverage Expansion Description

Since implementation of the Affordable Care Act's (ACA) Health Care Coverage Expansion Option became effective on January 1, 2014, there has been a decrease in the number of patients presenting to the hospital in either uninsured and/or self-pay status. Additionally, the ACA's Expansion Option included a discontinuation of the primary adult care (PAC) which has also reduced uncompensated care. While there has been a decrease in the uncompensated care for straight self-pay patients since January 1, 2014, the ACA's Expansion Option has not completely eradicated charity care as eligible patients may still qualify for such case after insurance.

The following additional changes were also made to the hospital's financial assistance policy pursuant to the most recent 501(r) regulatory requirements:

## **1. LANGUAGE TRANSLATIONS**

a. Requirement: The new 501(r) regulations lowered the language translation threshold for limited English proficient (LEP) populations to the lower of 5% of LEP individuals in the community served/1000-LEP individuals. University of Maryland Charles Regional Medical Center translated its financial assistance policy into the following languages: Spanish

## 2. PLAIN LANGUAGE SUMMARY

a. Requirement: The new 501(r) regulations require a plain language summary of the FAP that is clear, concise, and easy for a patient to understand. University of Maryland Charles Regional Medical Center created a new plain language summary of its financial assistance policy in addition to its already-existing patient information sheet.

### **3. PROVIDER LISTS**

a. Requirement: The new 501(r) regulations require each hospital to create and maintain a list of all health care providers (either attached to the FAP or maintained as a separate appendix) and identify which providers on that list are covered under the hospital's FAP and which providers are not. University of Maryland Charles Regional Medical Center maintains that list which is available for review.

Hospital UM Baltimore Washington Medical Center	<b>FAP Language Translations</b> English; Spanish; Korean
UM Charles Regional Medical Center Mt. Washington Pediatric Hospital UM Shore Regional Health UM St. Joseph Medical Center	English; Spanish English; Spanish; French; Chinese English; Spanish English; Spanish; French; Russian; Chinese; Korean; Vietnamese; Tagalog
University of Maryland Medical Center UMMC-Midtown Campus UM Rehabilitation & Orthopaedic Institute UM Upper Chesapeake Health	English; Spanish; French; Chinese English; Spanish; French; Chinese English; Spanish; French; Russian; Chinese; Korean; Vietnamese; Tagalog English; Spanish